

## SOFTWARE AS A SERVICE AGREEMENT

This Software as a Service Agreement is made between Tyler Technologies, Inc. and Client.

WHEREAS, Client selected Tyler to provide certain products and services set forth in the Investment Summary, including providing Client with access to Tyler's proprietary software products, and Tyler desires to provide such products and services under the terms of this Agreement;

WHEREAS, Client is a member of Sourcewell (formerly known as National Joint Powers Alliance) ("Sourcewell") under member number 85554.

WHEREAS, Tyler participated in the competitive bid process in response to Sourcewell RFP #090320 by submitting a proposal, on which Sourcewell awarded Tyler a Sourcewell contract, numbered 090320-TTI (hereinafter, the "Sourcewell Contract");

WHEREAS, documentation of the Sourcewell competitive bid process, as well as Tyler's contract with and pricing information for Sourcewell is available at https://sourcewell-mn.gov/cooperative-purchasing/; and

WHEREAS, Client desires to purchase off the Sourcewell Contract to procure EnerGov software functionality from Tyler, which Tyler agrees to deliver pursuant to the Sourcewell Contract and under the terms and conditions set forth below;

NOW THEREFORE, in consideration of the foregoing and of the mutual covenants and promises set forth in this Agreement, Tyler and Client agree as follows:

## SECTION A – DEFINITIONS

- "Agreement" means this Software as a Service Agreement.
- **"Business Travel Policy"** means our business travel policy. A copy of our current Business Travel Policy is attached as Schedule 1 to Exhibit B.
- "Client" means County of Jackson, North Carolina.
- "Data" means your data necessary to utilize the Tyler Software.
- **"Data Storage Capacity"** means the contracted amount of storage capacity for your Data identified in the Investment Summary.
- **"Defect"** means a failure of the Tyler Software to substantially conform to the functional descriptions set forth in Exhibit F, our written proposal to you, or their functional equivalent. Future functionality may be updated, modified, or otherwise enhanced through our maintenance and support services, and the governing functional descriptions for such future functionality will be set forth in our then-current Documentation.
- **"Defined Users"** means the number of users that are authorized to use the SaaS Services. The Defined Users for the Agreement are as identified in the Investment Summary. If Exhibit A



contains EnerGov labeled software, defined users mean the maximum number of named users that are authorized to use the EnerGov labeled modules as indicated in the Investment Summary.

- **"Developer"** means a third party who owns the intellectual property rights to Third Party Software.
- **"Documentation"** means any online or written documentation related to the use or functionality of the Tyler Software that we provide or otherwise make available to you, including instructions, user guides, manuals and other training or self-help documentation.
- **"Effective Date"** means the date by which both your and our authorized representatives have signed the Agreement.
- **"Force Majeure"** means an event beyond the reasonable control of you or us, including, without limitation, governmental action, war, riot or civil commotion, fire, natural disaster, or any other cause that could not with reasonable diligence be foreseen or prevented by you or us.
- "Investment Summary" means the agreed upon cost proposal for the products and services attached as Exhibit A.
- **"Invoicing and Payment Policy"** means the invoicing and payment policy. A copy of our current Invoicing and Payment Policy is attached as Exhibit B.
- **"Order Form"** means an ordering document that includes a quote or investment summary and specifying the items to be provided by Tyler to Client, including any addenda and supplements thereto.
- "SaaS Fees" means the fees for the SaaS Services identified in the Investment Summary.
- **"SaaS Services"** means software as a service consisting of system administration, system management, and system monitoring activities that Tyler performs for the Tyler Software, and includes the right to access and use the Tyler Software, receive maintenance and support on the Tyler Software, including Downtime resolution under the terms of the SLA, and Data storage and archiving. SaaS Services do not include support of an operating system or hardware, support outside of our normal business hours, or training, consulting or other professional services.
- "SLA" means the service level agreement. A copy of our current SLA is attached hereto as Exhibit C.
- **"Statement of Work"** means the industry standard implementation plan describing how our professional services will be provided to implement the Tyler Software, and outlining your and our roles and responsibilities in connection with that implementation. The Statement of Work is attached as Exhibit E.
- **"Support Call Process"** means the support call process applicable to all of our customers who have licensed the Tyler Software. A copy of our current Support Call Process is attached as Schedule 1 to Exhibit C.
- **"Third Party Hardware"** means the third party hardware, if any, identified in the Investment Summary.
- "Third Party Products" means the Third Party Software and Third Party Hardware.
- **"Third Party SaaS Services"** means software as a service provided by a third party, if any, identified in the Investment Summary.
- **"Third Party Services"** means the third party services, if any, identified in the Investment Summary.
- **"Third Party Software"** means the third party software, if any, identified in the Investment Summary.
- **"Third Party Terms"** means, if any, the end user license agreement(s) or similar terms for the Third Party Products or other parties' products or services, as applicable, and attached or



indicated at Exhibit D.

- **"Tyler"** means Tyler Technologies, Inc., a Delaware corporation.
- **"Tyler Software"** means our proprietary software, including any integrations, custom modifications, and/or other related interfaces identified in the Investment Summary and licensed by us to you through this Agreement.
- "we", "us", "our" and similar terms mean Tyler.
- "you" and similar terms mean Client.

## SECTION B – SAAS SERVICES

- 1. Rights Granted. We grant to you the non-exclusive, non-assignable limited right to use the SaaS Services solely for your internal business purposes for the number of Defined Users only. The Tyler Software will be made available to you according to the terms of the SLA. You acknowledge that we have no delivery obligations and we will not ship copies of the Tyler Software as part of the SaaS Services. You may use the SaaS Services to access updates and enhancements to the Tyler Software, as further described in Section C(9). The foregoing notwithstanding, to the extent we have sold you perpetual licenses for Tyler Software, if and listed in the Investment Summary, for which you are receiving SaaS Services, your rights to use such Tyler Software are perpetual, subject to the terms and conditions of this Agreement including, without limitation, Section B(4). We will make any such software available to you for download.
- 2. SaaS Fees. You agree to pay us the SaaS Fees. Those amounts are payable in accordance with our Invoicing and Payment Policy. The SaaS Fees are based on the number of Defined Users and amount of Data Storage Capacity. You may add additional users or additional data storage capacity on the terms set forth in Section H(1). In the event you regularly and/or meaningfully exceed the Defined Users or Data Storage Capacity, we reserve the right to charge you additional fees commensurate with the overage(s). Prior to any increase in charges pursuant to this Section, Tyler will provide you notice of such excess(es) and reasonably cooperate with you to identify opportunities for managing user and Data Storage Capacity so as to not incur additional charges.
- 3. Ownership.
  - 3.1 We retain all ownership and intellectual property rights to the SaaS Services, the Tyler Software, and anything developed by us under this Agreement. You do not acquire under this Agreement any license to use the Tyler Software in excess of the scope and/or duration of the SaaS Services.
  - 3.2 The Documentation is licensed to you and may be used and copied by your employees for internal, non-commercial reference purposes only.
  - 3.3 You retain all ownership and intellectual property rights to the Data. You expressly recognize that except to the extent necessary to carry out our obligations contained in this Agreement, we do not create or endorse any Data used in connection with the SaaS Services.
- Restrictions. You may not: (a) make the Tyler Software or Documentation resulting from the SaaS Services available in any manner to any third party for use in the third party's business operations;
   (b) modify, make derivative works of, disassemble, reverse compile, or reverse engineer any part of the SaaS Services; (c) access or use the SaaS Services in order to build or support, and/or assist a third party in building or supporting, products or services competitive to us; or (d) license, sell, rent,



lease, transfer, assign, distribute, display, host, outsource, disclose, permit timesharing or service bureau use, or otherwise commercially exploit or make the SaaS Services, Tyler Software, or Documentation available to any third party other than as expressly permitted by this Agreement.

- 5. Software Warranty. We warrant that the Tyler Software will perform without Defects during the term of this Agreement. If the Tyler Software does not perform as warranted, we will use all reasonable efforts, consistent with industry standards, to cure the Defect in accordance with the maintenance and support process set forth in Section C(9), below, the SLA and our then current Support Call Process.
- 6. SaaS Services.
  - 6.1 Our SaaS Services are audited at least yearly in accordance with the AICPA's Statement on Standards for Attestation Engagements ("SSAE") No. 18. We have attained, and will maintain, SOC 1 and SOC 2 compliance, or its equivalent, for so long as you have a SaaS Agreement. The scope of audit coverage varies for some Tyler Software solutions. Upon execution of a mutually agreeable Non-Disclosure Agreement ("NDA"), we will provide you with a summary of our compliance report(s) or its equivalent. Every year thereafter, for so long as the NDA is in effect and in which you make a written request, we will provide that same information. If our SaaS Services are provided using a 3rd party data center, we will provide available compliance reports for that data center. The SaaS Services provided by Tyler will conform to the requirements of the Agreement, regardless of whether Tyler uses its own data center or a third-party data center.
  - 6.2 You will be hosted on shared hardware in a Tyler data center or in a third-party data center. In either event, databases containing your Data will be dedicated to you and inaccessible to our other customers. The SaaS Services (including all data storage), shall be provided solely from within the continental United States and on computing and data storage devices residing therein.
  - 6.3 Our Tyler data centers have fully-redundant telecommunications access, electrical power, and the required hardware to provide access to the Tyler Software in the event of a disaster or component failure. In the event of a data center failure, we reserve the right to employ our disaster recovery plan for resumption of the SaaS Services. In that event, we commit to a Recovery Point Objective ("RPO") of 1 hour and a Recovery Time Objective ("RTO") of 24 hours. RPO represents the maximum duration of time between the most recent recoverable copy of your hosted Data and subsequent data center failure. RTO represents the maximum duration of time following data center failure within which your access to the Tyler Software must be restored.
  - 6.4 We conduct annual penetration testing of either the production network and/or web application to be performed. We will maintain industry standard intrusion detection and prevention systems to monitor malicious activity in the network and to log and block any such activity. We will provide you with a written or electronic record of the actions taken by us in the event that any unauthorized access to your database(s) is detected as a result of our security protocols. We will undertake an additional security audit, on terms and timing to be mutually agreed to by the parties, at your written request. You may not attempt to bypass or subvert security restrictions in the SaaS Services or environments related to the Tyler Software. Unauthorized attempts to access files, passwords or other confidential information, and



unauthorized vulnerability and penetration test scanning of our network and systems (hosted or otherwise) is prohibited without the prior written approval of our IT Security Officer.

- 6.5 We test our disaster recovery plan on an annual basis. Our standard test is not client-specific. Should you request a client-specific disaster recovery test, we will work with you to schedule and execute such a test on a mutually agreeable schedule. At your written request, we will provide test results to you within a commercially reasonable timeframe after receipt of the request.
- 6.6 We will be responsible for importing back-up and verifying that you can log-in. You will be responsible for running reports and testing critical processes to verify the returned Data.
- 6.7 We provide secure Data transmission paths between each of your workstations and our servers.
- 6.8 Tyler data centers are accessible only by authorized personnel with a unique key entry. All other visitors to Tyler data centers must be signed in and accompanied by authorized personnel. Entry attempts to the data center are regularly audited by internal staff and external auditors to ensure no unauthorized access.
- 6.9 Where applicable with respect to our applications that take or process card payment data, we are responsible for the security of cardholder data that we possess, including functions relating to storing, processing, and transmitting of the cardholder data and affirm that, as of the Effective Date, we comply with applicable requirements to be considered PCI DSS compliant and have performed the necessary steps to validate compliance with the PCI DSS. We agree to supply the current status of our PCI DSS compliance program in the form of an official Attestation of Compliance, which can be found at https://www.tylertech.com/about-us/compliance, and in the event of any change in our status, will comply with applicable notice requirements.
- 7 Litigation Holds/Public Records Request. Each party agrees to provide notice of any litigation hold or public record request in accordance with applicable law. Tyler will not disclose any Data to any individual, group, or organization making a records request unless required to do so by applicable law. The parties will reasonably cooperate in meeting requirements related to a litigation hold request, including the maintenance of media upon which the Data is stored. Tyler reserves the right to provide the Data to Client to comply with a litigation hold request in the event the SaaS Services are terminated.
- 8 Data Backups. Tyler will destroy its backups of Data upon Client's written request in a commercially reasonable manner consistent with industry standards and Tyler's business continuity guidelines. Tyler is bound by the confidentiality provision at Section H(17) until all Data is destroyed.

## SECTION C – PROFESSIONAL SERVICES

- 1. Professional Services. We will provide you the various implementation-related services itemized in the Investment Summary and described in the Statement of Work.
- 2. Professional Services Fees. You agree to pay us the professional services fees in the amounts set forth in the Investment Summary. Those amounts are payable in accordance with our Invoicing and



Payment Policy. You acknowledge that the fees stated in the Investment Summary are good-faith estimates of the amount of time and materials required for your implementation. We will bill you the actual fees incurred based on the in-scope services provided to you. Any discrepancies in the total values set forth in the Investment Summary will be resolved by multiplying the applicable hourly rate by the quoted hours.

- 3. Additional Services. The Investment Summary contains, and the Statement of Work describes, the scope of services and related costs (including programming and/or interface estimates) required for the project based on our understanding of the specifications you supplied. If additional work is required, or if you use or request additional services, we will provide you with an addendum or change order, as applicable, outlining the costs for the additional work. The price quotes in the addendum or change order will be valid for thirty (30) days from the date of the quote.
- 4. Cancellation. If travel is required, we will make all reasonable efforts to schedule travel for our personnel, including arranging travel reservations, at least two (2) weeks in advance of commitments. Therefore, if you cancel services less than two (2) weeks in advance (other than for Force Majeure or breach by us), you will be liable for all (a) non-refundable expenses incurred by us on your behalf, and (b) daily fees associated with cancelled professional services if we are unable to reassign our personnel. We will make all reasonable efforts to reassign personnel in the event you cancel within two (2) weeks of scheduled commitments.
- 5. Services Warranty. We will perform the services in a professional, workmanlike manner, consistent with industry standards. In the event we provide services that do not conform to this warranty, we will re-perform such services at no additional cost to you.
- 6. Site Access and Requirements. At no cost to us, you agree to provide us with reasonable and free access to your personnel, facilities, and equipment as may be reasonably necessary for us to provide implementation services, subject to any reasonable security protocols or other written policies provided to us as of the Effective Date, and thereafter as mutually agreed to by you and us.
- 7. Background Checks. For at least the past twelve (12) years, all of our employees have undergone criminal background checks prior to hire. All employees sign our confidentiality agreement and security policies.
- 8. Client Assistance. You acknowledge that the implementation of the Tyler Software is a cooperative process requiring the time and resources of your personnel. You agree to use all reasonable efforts to cooperate with and assist us as may be reasonably required to meet the agreed upon project deadlines and other milestones for implementation. This cooperation includes at least working with us to schedule the implementation-related services outlined in this Agreement. We will not be liable for failure to meet any deadlines and milestones when such failure is due to Force Majeure or to the failure by your personnel to provide such cooperation and assistance (either through action or omission).
- 9. Maintenance and Support. For so long as you timely pay your SaaS Fees according to the Invoicing and Payment Policy, except in the event such SaaS Fees are duly objected to in accordance with Section E(2), then in addition to the terms set forth in the SLA and the Support Call Process, we will:
  - 9.1 perform our maintenance and support obligations in a professional, good, and workmanlike



manner, consistent with industry standards, to resolve Defects in the Tyler Software (subject to any applicable release life cycle policy);

- 9.2 provide support during our established support hours;
- 9.3 maintain personnel that are sufficiently trained to be familiar with the Tyler Software and Third Party Software, if any, in order to provide maintenance and support services;
- 9.4 make available to you all releases to the Tyler Software (including updates and enhancements) that we make generally available without additional charge to customers who have a maintenance and support agreement in effect; and
- 9.5 provide non-Defect resolution support of prior releases of the Tyler Software in accordance with any applicable release life cycle policy.

We will use all reasonable efforts to perform support services remotely. Currently, we use a third-party secure unattended connectivity tool called Bomgar, as well as GotoAssist by Citrix. Therefore, you agree to maintain a high-speed internet connection capable of connecting us to your PCs and server(s). You agree to provide us with a login account and local administrative privileges as we may reasonably require to perform remote services. We will, at our option, use the secure connection to assist with proper diagnosis and resolution, subject to any reasonably applicable security protocols. If we cannot resolve a support issue remotely, we may be required to provide onsite services. In such event, we will be responsible for our travel expenses, unless it is determined that the reason onsite support was required was a reason outside our control. Either way, you agree to provide us with full and free access to the Tyler Software, working space, adequate facilities within a reasonable distance from the equipment, and use of machines, attachments, features, or other equipment reasonably necessary for us to provide the maintenance and support services, all at no charge to us. We strongly recommend that you also maintain your VPN for backup connectivity purposes.

For the avoidance of doubt, SaaS Fees do not include the following services: (a) onsite support (unless Tyler cannot remotely correct a Defect in the Tyler Software, as set forth above); (b) application design; (c) other consulting services; or (d) support outside our normal business hours as listed in our thencurrent Support Call Process. Requested services such as those outlined in this section will be billed to you on a time and materials basis at our then current rates. You must request those services with at least one (1) weeks' advance notice.

## SECTION D – THIRD PARTY PRODUCTS

- 1. Third Party Hardware. We will sell, deliver, and install onsite the Third Party Hardware, if you have purchased any, for the price set forth in the Investment Summary. Those amounts are payable in accordance with our Invoicing and Payment Policy.
- 2. Third Party Software. As part of the SaaS Services, you will receive access to the Third Party Software and related documentation for internal business purposes only. Your rights to the Third Party Software will be governed by the Third Party Terms.
- 3. Third Party Products Warranties.



- 3.1 We are authorized by each Developer to grant access to the Third Party Software.
- 3.2 The Third Party Hardware will be new and unused, and upon payment in full, you will receive free and clear title to the Third Party Hardware.
- 3.3 You acknowledge that we are not the manufacturer of the Third Party Products. We do not warrant or guarantee the performance of the Third Party Products. However, we grant and pass through to you any warranty that we may receive from the Developer or supplier of the Third Party Products.
- 4. Third Party Services. If you have purchased Third Party Services, those services will be provided independent of Tyler by such third-party at the rates set forth in the Investment Summary and in accordance with our Invoicing and Payment Policy.

## SECTION E - INVOICING AND PAYMENT; INVOICE DISPUTES

- 1. Invoicing and Payment. We will invoice you the SaaS Fees and fees for other professional services in the Investment Summary per our Invoicing and Payment Policy, subject to Section E(2).
- 2. Invoice Disputes. If you believe any delivered software or service does not conform to the warranties in this Agreement, you will provide us with written notice within thirty (30) days of your receipt of the applicable invoice. The written notice must contain reasonable detail of the issues you contend are in dispute so that we can confirm the issue and timely respond to your notice with either a justification of the invoice, an adjustment to the invoice, or a proposal addressing the issues presented in your notice. We will work with you as may be necessary to develop an action plan that outlines reasonable steps to be taken by each of us to resolve any issues presented in your notice. You may withhold payment of the amount(s) actually in dispute, and only those amounts, until we complete the action items outlined in the plan. If we are unable to complete the action items outlined in the invoice. We reserve the right to suspend delivery of all SaaS Services, including maintenance and support services, if you fail to pay an invoice not disputed as described above within fifteen business (15) days of notice of our intent to do so.

## SECTION F - TERM AND TERMINATION

- Term. The initial term of this Agreement is three (3) years, commencing on the first day of the first month following the Effective Date, unless earlier terminated as set forth below. Upon expiration of the initial term, this Agreement will renew on mutual agreement of the parties for additional one (1) year renewal terms at our then-current SaaS Fees. Client shall demonstrate its agreement to renew by paying the applicable renewal invoice. Your right to access or use the Tyler Software and the SaaS Services will terminate at the end of this Agreement.
- Termination. This Agreement may be terminated as set forth below. In the event of termination, you will pay us for all undisputed fees and expenses related to the software, products, and/or services you have received, or we have incurred or delivered, prior to the effective date of termination. Disputed fees and expenses in all terminations other than your termination for cause must have been submitted as invoice disputes in accordance with Section E(2).



- 2.1 Failure to Pay SaaS Fees. You acknowledge that continued access to the SaaS Services is contingent upon your timely payment of SaaS Fees. If you fail to timely pay the SaaS Fees, we may discontinue the SaaS Services and deny your access to the Tyler Software. We may also terminate this Agreement if you don't cure such failure to pay within forty-five (45) days of receiving written notice of our intent to terminate.
- 2.2 For Cause. If you believe we have materially breached this Agreement, you will invoke the Dispute Resolution clause set forth in Section H(3). You may terminate this Agreement for cause in the event we do not cure, or create a mutually agreeable action plan to address, a material breach of this Agreement within the thirty (30) day window set forth in Section H(3).
- 2.3 Force Majeure. Either party has the right to terminate this Agreement if a Force Majeure event suspends performance of the SaaS Services for a period of forty-five (45) days or more.
- 2.4 Lack of Appropriations. If you should not appropriate or otherwise make available funds sufficient to utilize the SaaS Services, you may unilaterally terminate this Agreement upon thirty (30) days written notice to us. You will not be entitled to a refund or offset of previously paid, but unused SaaS Fees. You agree not to use termination for lack of appropriations as a substitute for termination for convenience.
- 3. Disentanglement. In connection with the termination of this Agreement for any reason, and only upon the execution of a mutually agreed change order or addendum, Tyler shall use commercially reasonable efforts to accomplish an adequate and timely transition from Tyler to the Client, or to any replacement providers designated by the Client (a "Disentanglement"). The parties shall reasonably cooperate during Disentanglement. Client shall reimburse Tyler for Disentanglement services provided by Tyler at Tyler's then-current rates, plus reasonable costs and expenses, as set forth in the parties' executed change order or addendum.

## SECTION G - INDEMNIFICATION, LIMITATION OF LIABILITY AND INSURANCE

- 1. Intellectual Property Infringement Indemnification.
  - 1.1 We will defend you against any third party claim(s) that the Tyler Software or Documentation infringes that third party's patent, copyright, or trademark, or misappropriates its trade secrets, and will pay the amount of any resulting adverse final judgment (or settlement to which we consent). You must notify us promptly in writing of the claim and give us sole control over its defense or settlement. You agree to provide us with reasonable assistance, cooperation, and information in defending the claim at our expense.
  - 1.2 Our obligations under this Section G(1) will not apply to the extent the claim or adverse final judgment is based on your use of the Tyler Software in contradiction of this Agreement, including with non-licensed third parties, or your willful infringement.
  - 1.3 If we receive information concerning an infringement or misappropriation claim related to the Tyler Software, we may, at our expense and without obligation to do so, either: (a) procure for you the right to continue its use; (b) modify it to make it non-infringing; or (c) replace it with a functional equivalent, in which case you will stop running the allegedly infringing Tyler Software immediately. Alternatively, we may decide to litigate the claim to judgment, in which case you



may continue to use the Tyler Software consistent with the terms of this Agreement.

- 1.4 If an infringement or misappropriation claim is fully litigated and your use of the Tyler Software is enjoined by a court of competent jurisdiction, in addition to paying any adverse final judgment (or settlement to which we consent), we will, at our option, either: (a) procure the right to continue its use; (b) modify it to make it non-infringing; or (c) replace it with a functional equivalent. This section provides your exclusive remedy for third party copyright, patent, or trademark infringement and trade secret misappropriation claims.
- 2. General Indemnification.
  - 2.1 We will indemnify and hold harmless you and your agents, officials, and employees from and against any and all third-party claims, losses, liabilities, damages, costs, and expenses (including reasonable attorney's fees and costs) for (a) personal injury or property damage to the extent caused by our negligence or willful misconduct; (b) our violation of PCI-DSS requirements or a law applicable to our performance under this Agreement; or (c) our violation of Section H(17) of this Agreement. You must notify us promptly in writing of the claim and give us sole control over its defense or settlement. You agree to provide us with reasonable assistance, cooperation, and information in defending the claim at our expense.
  - 2.2 To the extent permitted by applicable law, you will indemnify and hold harmless us and our agents, officials, and employees from and against any and all third-party claims, losses, liabilities, damages, costs, and expenses (including reasonable attorney's fees and costs) for personal injury or property damage to the extent caused by your negligence or willful misconduct; or (b) your violation of a law applicable to your performance under this Agreement. We will notify you promptly in writing of the claim and will give you sole control over its defense or settlement. We agree to provide you with reasonable assistance, cooperation, and information in defending the claim at your expense.
- 3. DISCLAIMER. EXCEPT FOR THE EXPRESS WARRANTIES PROVIDED IN THIS AGREEMENT AND TO THE MAXIMUM EXTENT PERMITTED BY APPLICABLE LAW, WE HEREBY DISCLAIM ALL OTHER WARRANTIES AND CONDITIONS, WHETHER EXPRESS, IMPLIED, OR STATUTORY, INCLUDING, BUT NOT LIMITED TO, ANY IMPLIED WARRANTIES, DUTIES, OR CONDITIONS OF MERCHANTABILITY OR FITNESS FOR A PARTICULAR PURPOSE. CLIENT UNDERSTANDS AND AGREES THAT TYLER DISCLAIMS ANY LIABILITY FOR ERRORS THAT RELATE TO USER ERROR.
- 4. LIMITATION OF LIABILITY. EXCEPT AS OTHERWISE EXPRESSLY SET FORTH IN THIS AGREEMENT, OUR LIABILITY FOR DAMAGES ARISING OUT OF THIS AGREEMENT, WHETHER BASED ON A THEORY OF CONTRACT OR TORT, INCLUDING NEGLIGENCE AND STRICT LIABILITY, SHALL BE LIMITED TO YOUR ACTUAL DIRECT DAMAGES, NOT TO EXCEED (A) DURING THE INITIAL TERM, AS SET FORTH IN SECTION F(1), TOTAL FEES PAID AS OF THE TIME OF THE CLAIM; OR (B) DURING ANY RENEWAL TERM, THE THEN-CURRENT ANNUAL SAAS FEES PAYABLE IN THAT RENEWAL TERM. THE PARTIES ACKNOWLEDGE AND AGREE THAT THE PRICES SET FORTH IN THIS AGREEMENT ARE SET IN RELIANCE UPON THIS LIMITATION OF LIABILITY AND TO THE MAXIMUM EXTENT ALLOWED UNDER APPLICABLE LAW, THE EXCLUSION OF CERTAIN DAMAGES, AND EACH SHALL APPLY REGARDLESS OF THE FAILURE OF AN ESSENTIAL PURPOSE OF ANY REMEDY. THE FOREGOING LIMITATION OF LIABILITY SHALL NOT APPLY TO CLAIMS THAT ARE SUBJECT TO SECTIONS G(1) AND G(2).



- 5. EXCLUSION OF CERTAIN DAMAGES. TO THE MAXIMUM EXTENT PERMITTED BY APPLICABLE LAW, IN NO EVENT SHALL WE BE LIABLE FOR ANY SPECIAL, INCIDENTAL, PUNITIVE, INDIRECT, OR CONSEQUENTIAL DAMAGES WHATSOEVER, EVEN IF WE HAVE BEEN ADVISED OF THE POSSIBILITY OF SUCH DAMAGES.
- 6. Insurance. During the course of performing services under this Agreement, we agree to maintain the following levels of insurance: (a) Commercial General Liability of at least \$1,000,000; (b) Automobile Liability of at least \$1,000,000; (c) Professional Liability (inclusive of Cyber Protection) of at least \$2,000,000 (with a cyber protection sublimit of \$1,000,000); (d) Workers Compensation complying with applicable statutory requirements; and (e) Excess/Umbrella Liability of at least \$5,000,000. We will add you as an additional insured to our Commercial General Liability and Automobile Liability policies, which will automatically add you as an additional insured to our Excess/Umbrella Liability policy as well. We will provide you with copies of certificates of insurance upon your written request.

## SECTION H – GENERAL TERMS AND CONDITIONS

- Additional Products and Services. You may purchase additional products and services at the rates set forth in the Investment Summary for twelve (12) months from the Effective Date by executing a mutually agreed addendum. If no rate is provided in the Investment Summary, or those twelve (12) months have expired, you may purchase additional products and services at our then-current list price, also by executing a mutually agreed addendum. The terms of this Agreement will control any such additional purchase(s), unless otherwise specifically provided in the addendum.
- 2. Optional Items. Pricing for any listed optional products and services in the Investment Summary will be valid for twelve (12) months from the Effective Date.
- 3. Dispute Resolution. You agree to provide us with written notice within thirty (30) days of becoming aware of a dispute. You agree to cooperate with us in trying to reasonably resolve all disputes, including, if requested by either party, appointing a senior representative to meet and engage in good faith negotiations with our appointed senior representative. Senior representatives will convene within thirty (30) days of the written dispute notice, unless otherwise agreed. All meetings and discussions between senior representatives will be deemed confidential settlement discussions not subject to disclosure under Federal Rule of Evidence 408 or any similar applicable state rule. If we fail to resolve the dispute, then the parties shall participate in non-binding mediation in an effort to resolve the dispute. If the dispute remains unresolved after mediation, then either of us may assert our respective rights and remedies in a court of competent jurisdiction. Nothing in this section shall prevent you or us from seeking necessary injunctive relief during the dispute resolution procedures.
- 4. Taxes. The fees in the Investment Summary do not include any taxes, including, without limitation, sales, use, or excise tax. If you are a tax-exempt entity, you agree to provide us with a tax-exempt certificate. Otherwise, we will pay all applicable taxes to the proper authorities and you will reimburse us for such taxes. If you have a valid direct-pay permit, you agree to provide us with a copy. For clarity, we are responsible for paying our income taxes, both federal and state, as applicable, arising from our performance of this Agreement.
- 5. Nondiscrimination. We will not discriminate against any person employed or applying for



employment concerning the performance of our responsibilities under this Agreement. This discrimination prohibition will apply to all matters of initial employment, tenure, and terms of employment, or otherwise with respect to any matter directly or indirectly relating to employment concerning race, color, religion, national origin, age, sex, sexual orientation, ancestry, disability that is unrelated to the individual's ability to perform the duties of a particular job or position, height, weight, marital status, or political affiliation. We will post, where appropriate, all notices related to nondiscrimination as may be required by applicable law.

- 6. E-Verify. We have complied, and will comply, with the E-Verify procedures administered by the U.S. Citizenship and Immigration Services Verification Division for all of our employees assigned to your project.
- 7. Subcontractors. We will not subcontract any services under this Agreement without your prior written consent, not to be unreasonably withheld.
- 8. Binding Effect; No Assignment. This Agreement shall be binding on, and shall be for the benefit of, either your or our successor(s) or permitted assign(s). Neither party may assign this Agreement without the prior written consent of the other party; provided, however, your consent is not required for an assignment by us as a result of a corporate reorganization, merger, acquisition, or purchase of substantially all of our assets.
- 9. Force Majeure. Except for your payment obligations, neither party will be liable for delays in performing its obligations under this Agreement to the extent that the delay is caused by Force Majeure; provided, however, that within ten (10) business days of the Force Majeure event, the party whose performance is delayed provides the other party with written notice explaining the cause and extent thereof, as well as a request for a reasonable time extension equal to the estimated duration of the Force Majeure event.
- 10. No Intended Third Party Beneficiaries. This Agreement is entered into solely for the benefit of you and us. No third party will be deemed a beneficiary of this Agreement, and no third party will have the right to make any claim or assert any right under this Agreement. This provision does not affect the rights of third parties under any Third Party Terms.
- 11. Entire Agreement; Amendment. This Agreement represents the entire agreement between you and us with respect to the subject matter hereof, and supersedes any prior agreements, understandings, and representations, whether written, oral, expressed, implied, or statutory. Purchase orders submitted by you, if any, are for your internal administrative purposes only, and the terms and conditions contained in those purchase orders will have no force or effect. This Agreement may only be modified by a written amendment signed by an authorized representative of each party.
- 12. Severability. If any term or provision of this Agreement is held invalid or unenforceable, the remainder of this Agreement will be considered valid and enforceable to the fullest extent permitted by law.
- 13. No Waiver. In the event that the terms and conditions of this Agreement are not strictly enforced by either party, such non-enforcement will not act as or be deemed to act as a waiver or modification of this Agreement, nor will such non-enforcement prevent such party from enforcing each and every term of this Agreement thereafter.



- 14. Independent Contractor. We are an independent contractor for all purposes under this Agreement.
- 15. Notices. All notices or communications required or permitted as a part of this Agreement, such as notice of an alleged material breach for a termination for cause or a dispute that must be submitted to dispute resolution, must be in writing and will be deemed delivered upon the earlier of the following: (a) actual receipt by the receiving party; (b) upon receipt by sender of a certified mail, return receipt signed by an employee or agent of the receiving party; (c) upon receipt by sender of proof of email delivery; or (d) if not actually received, five (5) days after deposit with the United States Postal Service authorized mail center with proper postage (certified mail, return receipt requested) affixed and addressed to the other party at the address set forth on the signature page hereto or such other address as the party may have designated by proper notice. The consequences for the failure to receive a notice due to improper notification by the intended receiving party of a change in address will be borne by the intended receiving party.
- 16. Client Lists. You agree that we may identify you by name in client lists, and with your permission marketing presentations and promotional materials.
- 17. Confidentiality. Both parties recognize that their respective employees and agents, in the course of performance of this Agreement, may be exposed to confidential information and that disclosure of such information could violate rights to private individuals and entities, including the parties. Confidential information is nonpublic information that a reasonable person would believe to be confidential and includes, without limitation, personal identifying information (*e.g.*, social security numbers) and trade secrets, each as defined by applicable state law. Each party agrees that it will not disclose any confidential information of the other party and further agrees to take all reasonable and appropriate action to prevent such disclosure by its employees or agents. The confidentiality covenants contained herein will survive the termination or cancellation of this Agreement. This obligation of confidentiality will not apply to information that:
  - (a) is in the public domain, either at the time of disclosure or afterwards, except by breach of this Agreement by a party or its employees or agents;
  - (b) a party can establish by reasonable proof was in that party's possession at the time of initial disclosure;
  - (c) a party receives from a third party who has a right to disclose it to the receiving party; or
  - (d) is the subject of a legitimate disclosure request under the open records laws or similar applicable public disclosure laws governing this Agreement; provided, however, that in the event you receive an open records or other similar applicable request, you will give us prompt notice and otherwise perform the functions required by applicable law.
- 18. Quarantining of Client Data. Some services provided by Tyler require us to be in possession of your Data. In the event we detect malware or other conditions associated with your Data that are reasonably suspected of putting Tyler resources or other Tyler clients' data at risk, we reserve the absolute right to move your Data from its location within a multi-tenancy Tyler hosted environment to an isolated "quarantined" environment without advance notice. Your Data will remain in such quarantine for a period of at least six (6) months during which time we will review the Data, and all traffic associated with the Data, for signs of malware or other similar issues. If no issues are detected through such reviews during the six (6) month period of quarantine, we will coordinate with you the restoration of your Data to a non-quarantined environment. In the event your Data must remain in quarantine beyond this six (6) month period through no fault of Tyler's, we reserve



the right to require payment of additional fees for the extended duration of quarantine. We will provide an estimate of what those costs will be upon your request. The foregoing notwithstanding, the SaaS Services will be available to you as set forth in this Agreement while your Data is in quarantine.

- 19. Business License. In the event a local business license is required for us to perform services hereunder, you will promptly notify us and provide us with the necessary paperwork and/or contact information so that we may timely obtain such license.
- 20. Governing Law. This Agreement will be governed by and construed in accordance with the laws of your state of domicile, without regard to its rules on conflicts of law.
- 21. Multiple Originals and Authorized Signatures. This Agreement may be executed in multiple originals, any of which will be independently treated as an original document. Any electronic, faxed, scanned, photocopied, or similarly reproduced signature on this Agreement or any amendment hereto will be deemed an original signature and will be fully enforceable as if an original signature. Each party represents to the other that the signatory set forth below is duly authorized to bind that party to this Agreement.
- 22. Cooperative Procurement. To the maximum extent permitted by applicable law, we agree that this Agreement may be used as a cooperative procurement vehicle by eligible jurisdictions. We reserve the right to negotiate and customize the terms and conditions set forth herein, including but not limited to pricing, to the scope and circumstances of that cooperative procurement.
- 23. Socrata Solution Terms. Your use of certain Tyler solutions includes Tyler's Socrata data platform. Your rights, and the rights of any of your end users, to use Tyler's Socrata data platform is subject to the Socrata SaaS Services Terms of Service, available at https://www.tylertech.com/terms/socratasaas-services-terms-of-service. By signing a Tyler Agreement or Order Form, or accessing, installing, or using any of the Tyler solutions listed at the linked terms, you certify that you have reviewed, understand, and agree to said terms.
- 24. Contract Documents. This Agreement includes the following exhibits:

Exhibit A	Investment Summary
Exhibit B	Invoicing and Payment Policy
	Schedule 1: Business Travel Policy
Exhibit C	Service Level Agreement
	Schedule 1: Support Call Process
Exhibit D	Third Party Terms
	Schedule 1: Hyperlinked Terms
Exhibit E	Statement of Work
Exhibit F	Jackson County, NC – Vendor Capability Checklist (submitted to Jackson County
	on 11/10/2022)



IN WITNESS WHEREOF, a duly authorized representative of each party has executed this Agreement as of the date(s) set forth below.

\_\_\_\_\_

Tyler Technologies, Inc.

By: Part Kang-

Name: Robert Kennedy-Jensen

Title: \_\_\_\_\_ Group General Counsel

Date: \_\_\_\_\_ July 6, 2023

Address for Notices: Tyler Technologies, Inc. One Tyler Drive Yarmouth, ME 04096 Attention: Chief Legal Officer County of Jackson, North Carolina

Address for Notices: County of Jackson 401 Grindstaff Cove Road, Suite A207 Sylva, NC 28779 Attention: County Manager with a copy to County Attorney

COUNTY OF JACKSON

ATTEST:

COUNTY OF JACKSON

Angela M. Winchester, Clerk to Board

Mark A Letson, Chairman Board of Commissioners

Date:\_\_\_\_\_

Date:\_\_\_\_\_

(County Seal)

This instrument has been pre-audited in the Manner required by the Local Government Budget and Fiscal Control Act.

This the \_\_\_\_\_ day of JULY 2023

Finance Officer Jackson County, North Carolina





## Exhibit A Investment Summary

The following Investment Summary details the software and services to be delivered by us to you under the Agreement. This Investment Summary is effective as of the Effective Date. Capitalized terms not otherwise defined will have the meaning assigned to such terms in the Agreement.

REMAINDER OF PAGE INTENTIONALLY LEFT BLANK





Quoted By: Quote Expiration: Quote Name: Garth Magness 12/29/23 SaaS - Gold Package (S)

## **Sales Quotation For:**

Jackson County 401 Grindstaff Cove Rd Sylva NC 28779-3250 Phone: 18286312291

## Tyler SaaS - SaaS - Gold

Description	Term Monthly F	ee Users/Units	Annual Fee
Enterprise Permitting & Licensing Core Software			
Community Development Suite - Per User	\$ 1	99 41	\$ 97 <i>,</i> 703
Enterprise Permitting & Licensing View Only Licenses (All Suites)	\$	31 3	\$ 1,098
Enterprise Permitting & Licensing Extensions			
Enterprise Service Requests	\$ 1,2	26 1	\$ 14,712
e-Reviews	\$ 8	76 1	\$ 10,508
Civic Access - Community Development	\$ 7	62 1	\$ 9,142
Decision Engine	\$ 7	62 1	\$ 9,142
Community Development Executive Insights	\$ 6	13 1	\$ 7,356
Workforce Mobile Site License	ć	0 1	\$ 0
Community Development API Toolkit	ć	50 1	\$0
Credit Card Payment API	ç	50 1	\$0

Enterprise Permitting & Licensing Cashiering API Toolkit	\$ 0	1	\$ 0
Enterprise Permitting & Licensing IVR API Toolkit	\$ 0	1	\$ O
Core Foundation Bundle	\$ 0	1	\$ O
Advanced Automation Bundle	\$ 0	1	\$ O
GIS Site License	\$ 0	1	\$ 0
Content Management API	\$ 0	1	\$ 0
Sub-Total:			\$ 149,661
Less Discount			<u>\$ 29,947</u>
TOTAL	3		\$ 119,714

## **Tyler Annual Services**

Descripton	Users/Units	Annual Fee
Recurring Services		
Hosted Report Management (additional user)	1	\$ 0
Professional Services		
Standard Technical Support	1	\$ O
TOTAL:		\$ 0

## **Professional Services**

Description	Quantity	Unit Price	Extended Price	Maintenance
Professional Services				
Configuration Training - Remote	40	\$ 165	\$ 6,600	\$ 0
Custom Forms/Letters	2	\$ 3,000	\$ 6,000	\$ O
Data Conversion Services	120	\$ 250	\$ 30,000	\$ 0
Production Support - Onsite	80	\$ 165	\$ 13,200	\$ 0
Professional Implementation Services - Remote	1373	\$ 165	\$ 226,545	\$ O

Project Management (25% Dedicated - up to 32 hours per month)		\$ 5,280	\$ 63 <i>,</i> 360	\$ O
Solutions Orientation Training - Onsite	40	\$ 165	\$ 6,600	\$ O
Training Services - Onsite	80	\$ 165	\$ 13,200	\$0
TOTAL:			\$ 365,505	\$ O

#### **Transaction Fees**

Descripton Payments **Enterprise Permitting & Licensing Payments** 

\$0

\$0

Summary **One Time Fees Recurring Fees** Total SaaS \$ 119,714 **Total Services** \$ 365,505 Total Third-Party Hardware, Software, Services \$0 \$ 119,714 **Summary Total** 365,505 **Contract Total** \$ 724,647 **Estimated Travel Expenses** \$ 20,000

#### Comments

Tyler currently supports the following identity providers (IdP's) for use with Tyler back-office solutions: Microsoft Active Directory through Azure AD, ADFS or Okta AD agent, Google Cloud Identity, Okta, and Identity Automation RapidIdentity. Any requirement by you to use an IdP not supported by Tyler will require additional costs, available upon request.

SaaS Monthly Fees are rounded to the nearest dollar. The Annual Fee value represents the cost to the customer.

Custom Forms/Letters are ground up single record custom report based on client specifications. A form/letter returns data from a single record in EnerGov (permit, code case, etc).

Enterprise Service Requests is an application for citizens to report code complaints. Tyler resources will configure, train client personnel, and support go-live for 311 functionality utilized by Enterprise Permitting & Licensing powered by EnerGov.

iG Workforce - iG Inspect and iG Enforce provide a mobile solution for field personnel to capture inspection and code data remotely. Tyler will assist to connect IG Apps to the Enterprise Permitting & Licensing powered by EnerGov suite, and support testing. These applications are available on iOS. The client is responsible for ensuring the app(s) are downloaded and kept up to date on client utilized hardware.

Enterprise Permitting Support Services provided by Tyler are limited to installation of the API and guidance to the Client's integration development resources. Tyler does not provide integration development services for Enterprise Permitting & Licensing powered by EnerGov API/SDK toolkits. The Client (or a selected third party integrator) will perform all development work against the API/SDK.

Core Foundation Bundle includes Enterprise Forms, Hub, SSRS/Crystal, Dynamic Reports, BMP Templates and Standard IOs. Tyler resources will configure and test basic Enterprise Licensing & Permitting functionality including global settings, and preliminary user roles.

Enterprise Permitting & Licensing powered by EnerGov Advanced Automation Bundle includes Intelligent Objects, Intelligent Automation Agent, Georules and Workflow Designer.

Decision Engine is a web-based application that utilizes yes/no questions to guide citizens through online applications. Tyler will ensure and troubleshoot the connection and provide application configuration training. The client is responsible to design

Your use of Tyler Payments and any related items included on this order is subject to the terms found at: https://www.tylertech.com/terms/paymentcard-processing-agreement. By signing this order or the agreement in which it is included, you agree you have read, understand, and agree to such terms. Please see attached Tyler Payments fee schedule.

Tyler resources will establish connection and verify data exchange between Data & Insights and Enterprise Permitting & Licensing. Your rights, and the rights of any of your end users, to use Tyler's Data & Insights SaaS Services, or certain Tyler solutions which include Tyler's Data & Insights data platform, are subject to the Terms of Services, available at https://www.tylertech.com/terms/data-insights-saas-services-terms-of-service. By signing this sales quotation, or accessing, installing, or using any of the Tyler solutions listed at the linked terms, you certify that you have reviewed, understand, and agree to said terms.

eReviews enables electronic review and markup of submitted plans and other documentation by client personnel. eReviews requires Bluebeam Studio Prime, at an estimated yearly subscription cost of \$3,000/100 users to be purchased separately by Client.

### **Transaction Implementation**

Project management and implementation services are based upon the delivery of up to 50 business process transactions. Any processes that go abc Transaction count will be delivered by the client or delivered by Tyler through the change control process.

Business Process transactions are broken out into two categories. These categories are used for initial project planning in the absence of a full detail processes which will be prepared in the Assess & Define Stage. The final scope of the project will be mutually agreed upon and locked at the end of necessary updates to process type counts will be made to the prior to the start of Configuration.

Unique Business Process Transactions are transactions that contain a configuration definition of:

- A unique Workflow or business process steps & actions
- A Unique set of Fees within the process assessment
- A Unique set of Custom fields / additional information to be captured

**Template Business Process Transactions** are transactions that require modifications to either an already existing EnerGov template or utilize an approved transaction that are similar in function. The following configuration rules also apply:

- Addition/modification of up to 10 custom fields
- Addition/modification of up to 10 workflow actions
- Addition/modification of up to 10 fees

Within this framework, the implementation will be following a shared services model whereby the level of responsibility differs based on when Tylei to when the Client leads and owns in the following manner:

Tyler Leads & Owns:

Assess & Define Activities up to:

- 25 Unique business process transactions for community development
- 25 Template business process transactions for community development

Configuration, Internal testing, Process Refinement and Solution Validation issue resolution of up to:

- 20 Unique business process transactions for community development
- 20 Template business process transactions for community development

The Client leads & owns the Configuration, Internal testing, Process Refinement and Solution Validation issue resolution of up to:

- 5 Unique business process transactions for community development

- 5 Template business process transactions for community development

Tyler resources will perform Assess and Define, configuration, internal testing, Process Refinement and Solution Validation issue resolution for code department(s) within EnerGov's Code Enforcement Module.

The Client has the Automation Bundle Package which includes:

5 Automation Events are within the scope of this implementation – Automations are defined by:

- Intelligent Object (IO) – key component for automatically and reactively triggering the generating of emails, alerts, and other notifications.

- Intelligent Automation Agent (IAA) – a tool designed to automate a task in a proactive manner by setting values and generating emails and othe a windows services sweeps the EnerGov system looking for IAA conditions that have been met, and the associated actions are then performed. The alerts or errors.

- Tyler will be responsible for the development of 5 Automation Events

- The Client will be responsible for the development of 0 Automation Events

5 Geo Rules are within the scope of this implementation – Geo Rules are defined by:

- An automation event that is triggered by a condition configured around the source ESRI geodatabase.
- Tyler will be responsible for the development of 5 Geo Rules
- The Client will be responsible for the development of 0 Geo Rules

iG Workforce - iG Inspect and iG Enforce provide a mobile solution for field personnel to capture inspection and code data remotely. Tyler will assist EnerGov suite, and support testing. These applications are available on iOS.

Decision Engine is a web-based application that utilizes yes/no questions to guide citizens through online applications. Tyler will ensure and troubles provide application configuration training. The client is responsible to design and implement questionnaires.

Tyler Hub is a platform that allows clients to set up individual dashboard to visualize data. Tyler resources will assist to tie the application to EnerGov how to set up user dashboards. The client will be responsible to set up and maintain user dashboards.

Tyler will be responsible for connecting the EnerGov data source to Tyler Hub. Tyler will provide training to the client to demonstrate how to person Client's responsibility to personalize user views. Any additional data source connections to Tyler Hub will incur additional costs.



## Exhibit B Invoicing and Payment Policy

We will provide you with the software and services set forth in the Investment Summary of the Agreement. Capitalized terms not otherwise defined will have the meaning assigned to such terms in the Agreement.

**Invoicing**: We will invoice you for the applicable software and services in the Investment Summary as set forth below. Your rights to dispute any invoice are set forth in the Agreement.

- 1. SaaS Fees. SaaS Fees are invoiced on an annual basis, beginning six (6) months after the commencement of the initial term as set forth in Section F (1) of this Agreement. For the avoidance of doubt, there is no charge for the SaaS Services for the first six (6) months of the contract term. You will be invoiced for your year one (1) annual SaaS fees at the beginning of month seven (7) and then annually on every anniversary thereof. Your annual SaaS fees for the initial term are set forth in the Investment Summary. Upon expiration of the initial term, your annual SaaS fees will be at our then-current rates. The foregoing notwithstanding, SaaS Fees for the first two (2) annual renewal terms (years four (4) and five (5)) will not increase more than four percent (4%) on an annualized basis.
- 2. Other Tyler Software and Services.
  - 2.1 VPN Device: The fee for the VPN device will be invoiced upon installation of the VPN.
  - 2.2 Implementation and Other Professional Services (including training): Implementation and other professional services (including training) are billed and invoiced as delivered, at the rates set forth in the Investment Summary.
  - 2.3 *Consulting Services*: If you have purchased any Business Process Consulting services, if they have been quoted as fixed-fee services, they will be invoiced 50% upon your acceptance of the Best Practice Recommendations, by module, and 50% upon your acceptance of custom desktop procedures, by module. If you have purchased any Business Process Consulting services and they are quoted as an estimate, then we will bill you the actual services delivered on a time and materials basis.
  - 2.4 Conversions: Fixed-fee conversions are invoiced 50% upon initial delivery of the converted Data, by conversion option, and 50% upon Client acceptance to load the converted Data into Live/Production environment, by conversion option. Where conversions are quoted as estimated, we will bill you the actual services delivered on a time and materials basis.
  - 2.5 *Requested Modifications to the Tyler Software*: Requested modifications to the Tyler Software are invoiced 50% upon delivery of specifications and 50% upon delivery of the



applicable modification. You must report any failure of the modification to conform to the specifications within thirty (30) days of delivery; otherwise, the modification will be deemed to be in compliance with the specifications after the 30-day window has passed. You may still report Defects to us as set forth in this Agreement.

- 2.6 Other Fixed Price Services: Other fixed price services are invoiced as delivered, at the rates set forth in the Investment Summary. For the avoidance of doubt, where "Project Planning Services" are provided, payment will be due upon delivery of the Implementation Planning document.
- 2.7 Annual Services: Unless otherwise indicated in this Exhibit B, fees for annual services are due annually, in advance, commencing on the availability of the service. Your annual fees for the initial term are set forth in the Investment Summary. Upon expiration of the initial term, your annual fees will be at our then-current rates.
- 3. Third Party Products.
  - 3.1 *Third Party Software License Fees*: License fees for Third Party Software, if any, are invoiced when we make it available to you for downloading.
  - 3.2 *Third Party Software Maintenance*: The first year maintenance for the Third Party Software is invoiced when we make it available to you for downloading.
  - 3.3 *Third Party Hardware*: Third Party Hardware costs, if any, are invoiced upon confirmed delivery.
  - 3.4 *Third Party Services:* Fees for Third Party Services, if any, are invoiced as delivered, along with applicable expenses, at the rates set forth in the Investment Summary.
  - 3.5 *Third Party SaaS*: Third Party SaaS Services fees, if any, are invoiced annually, in advance, commencing with availability of the respective Third Party SaaS Services. Pricing for the first year of Third Party SaaS Services is indicated in the Investment Summary. Pricing for subsequent years will be at the respective third party's then-current rates.
- 4. Transaction Fees. Unless paid directly by an end user at the time of transaction, per transaction (call, message, etc.) fees are invoiced on a quarterly basis. Fees are indicated in Schedule A and may be increased by Tyler upon notice of no less than thirty (30) days.
- 5. Expenses. The service rates in the Investment Summary do not include travel expenses. Expenses for Tyler delivered services will be billed as incurred and only in accordance with our then-current Business Travel Policy, plus a 10% travel agency processing fee. Our current Business Travel Policy is attached to this Exhibit B as Schedule 1. Copies of receipts will be provided upon request. Receipts for miscellaneous items less than twenty-five dollars and mileage logs are not available.

**Payment.** Payment for undisputed invoices is due within forty-five (45) days of the invoice date provided you will have no less than thirty (30) days from receipt of invoice to make payment. We prefer to receive payments electronically. Our electronic payment information is available by contacting



AR@tylertech.com.



## Exhibit B Schedule 1 Business Travel Policy

- 1. Air Travel
  - A. Reservations & Tickets

The Travel Management Company (TMC) used by Tyler will provide an employee with a direct flight within two hours before or after the requested departure time, assuming that flight does not add more than three hours to the employee's total trip duration and the fare is within \$100 (each way) of the lowest logical fare. If a net savings of \$200 or more (each way) is possible through a connecting flight that is within two hours before or after the requested departure time and that does not add more than three hours to the employee's total trip duration, the connecting flight should be accepted.

Employees are encouraged to make advanced reservations to take full advantage of discount opportunities. Employees should use all reasonable efforts to make travel arrangements at least two (2) weeks in advance of commitments. A seven (7) day advance booking requirement is mandatory. When booking less than seven (7) days in advance, management approval will be required.

Except in the case of international travel where a segment of continuous air travel is six (6) or more consecutive hours in length, only economy or coach class seating is reimbursable. Employees shall not be reimbursed for "Basic Economy Fares" because these fares are non-refundable and have many restrictions that outweigh the cost-savings.

B. Baggage Fees

Reimbursement of personal baggage charges are based on trip duration as follows:

- Up to five (5) days = one (1) checked bag
- Six (6) or more days = two (2) checked bags

Baggage fees for sports equipment are not reimbursable.



### 2. Ground Transportation

### A. Private Automobile

Mileage Allowance – Business use of an employee's private automobile will be reimbursed at the current IRS allowable rate, plus out of pocket costs for tolls and parking. Mileage will be calculated by using the employee's office as the starting and ending point, in compliance with IRS regulations. Employees who have been designated a home office should calculate miles from their home.

#### B. Rental Car

Employees are authorized to rent cars only in conjunction with air travel when cost, convenience, and the specific situation reasonably require their use. When renting a car for Tyler business, employees should select a "mid-size" or "intermediate" car. "Full" size cars may be rented when three or more employees are traveling together. Tyler carries leased vehicle coverage for business car rentals; except for employees traveling to Alaska and internationally (excluding Canada), additional insurance on the rental agreement should be declined.

#### C. Public Transportation

Taxi or airport limousine services may be considered when traveling in and around cities or to and from airports when less expensive means of transportation are unavailable or impractical. The actual fare plus a reasonable tip (15-18%) are reimbursable. In the case of a free hotel shuttle to the airport, tips are included in the per diem rates and will not be reimbursed separately.

#### D. Parking & Tolls

When parking at the airport, employees must use longer term parking areas that are measured in days as opposed to hours. Park and fly options located near some airports may also be used. For extended trips that would result in excessive parking charges, public transportation to/from the airport should be considered. Tolls will be reimbursed when receipts are presented.

#### 3. Lodging

Tyler's TMC will select hotel chains that are well established, reasonable in price, and conveniently located in relation to the traveler's work assignment. Typical hotel chains include Courtyard, Fairfield Inn, Hampton Inn, and Holiday Inn Express. If the employee has a discount rate with a local hotel, the hotel reservation should note that discount and the employee should confirm the lower rate with the hotel upon arrival. Employee memberships in travel clubs such as AAA should be noted in their travel profiles so that the employee can take advantage of any lower club rates.

"No shows" or cancellation fees are not reimbursable if the employee does not comply with the hotel's cancellation policy.

Tips for maids and other hotel staff are included in the per diem rate and are not reimbursed separately.



Employees are not authorized to reserve non-traditional short-term lodging, such as Airbnb, VRBO, and HomeAway. Employees who elect to make such reservations shall not be reimbursed.

4. Meals and Incidental Expenses

Employee meals and incidental expenses while on travel status within the continental U.S. are in accordance with the federal per diem rates published by the General Services Administration. Incidental expenses include tips to maids, hotel staff, and shuttle drivers and other minor travel expenses. Per diem rates are available at www.gsa.gov/perdiem.

Per diem for Alaska, Hawaii, U.S. protectorates and international destinations are provided separately by the Department of State and will be determined as required.

#### A. Overnight Travel

For each full day of travel, all three meals are reimbursable. Per diems on the first and last day of a trip are governed as set forth below.

Departure Day	
Depart before 12:00 noon	Lunch and dinner
Depart after 12:00 noon	Dinner
Return Day	
Return before 12:00 noon	Breakfast
Return between 12:00 noon & 7:00 p.m.	Breakfast and lunch

\*7:00 p.m. is defined as direct travel time and does not include time taken to stop for dinner.

The reimbursement rates for individual meals are calculated as a percentage of the full day per diem as follows:

Breakfast, lunch and dinner

Breakfast	15%
Lunch	25%
Dinner	60%

### B. Same Day Travel

Return after 7:00 p.m.\*

Employees traveling at least 100 miles to a site and returning in the same day are eligible to claim lunch on an expense report. Employees on same day travel status are eligible to claim dinner in the event they return home after 7:00 p.m.\*

\*7:00 p.m. is defined as direct travel time and does not include time taken to stop for dinner.



5. Internet Access – Hotels and Airports

Employees who travel may need to access their e-mail at night. Many hotels provide free high speed internet access and Tyler employees are encouraged to use such hotels whenever possible. If an employee's hotel charges for internet access it is reimbursable up to \$10.00 per day. Charges for internet access at airports are not reimbursable.

6. International Travel

All international flights with the exception of flights between the U.S. and Canada should be reserved through TMC using the "lowest practical coach fare" with the exception of flights that are six (6) or more consecutive hours in length. In such event, the next available seating class above coach shall be reimbursed.

When required to travel internationally for business, employees shall be reimbursed for photo fees, application fees, and execution fees when obtaining a new passport book, but fees related to passport renewals are not reimbursable. Visa application and legal fees, entry taxes and departure taxes are reimbursable.

The cost of vaccinations that are either required for travel to specific countries or suggested by the U.S. Department of Health & Human Services for travel to specific countries, is reimbursable.

Section 4, Meals & Incidental Expenses, and Section 2.b., Rental Car, shall apply to this section.





## Exhibit C Service Level Agreement

## I. Agreement Overview

This SLA operates in conjunction with, and does not supersede or replace any part of, the Agreement. It outlines the information technology service levels that we will provide to you to ensure the availability of the application services that you have requested us to provide. This SLA does not apply to any Third Party SaaS Services. All other support services are documented in the Support Call Process.

**II. Definitions.** Except as defined below, all defined terms have the meaning set forth in the Agreement.

Actual Attainment: The percentage of time the Tyler Software is available during a calendar quarter, calculated as follows: (Service Availability – Downtime) ÷ Service Availability.

*Client Error Incident*: Any service unavailability resulting from your applications, content or equipment, or the acts or omissions of any of your service users or third-party providers over whom we exercise no control.

*Downtime*: Those minutes during Service Availability, as defined below, when all users cannot launch, login, search or save primary data in the Tyler Software. Downtime does not include those instances in which only a Defect is present.

*Emergency Maintenance:* (1) maintenance that is required to patch a critical security vulnerability; (2) maintenance that is required to prevent an imminent outage of Service Availability; or (3) maintenance that is mutually agreed upon in writing by Tyler and the Client.

Planned Downtime: Downtime that occurs during a Standard or Emergency Maintenance window.

*Service Availability:* The total number of minutes in a calendar quarter that the Tyler Software is capable of receiving, processing, and responding to requests, excluding Planned Downtime, Client Error Incidents, denial of service attacks and Force Majeure.

*Standard Maintenance:* Routine maintenance to the Tyler Software and infrastructure. Standard Maintenance is limited to five (5) hours per week.

### III. Service Availability

a. Your Responsibilities

Whenever you experience Downtime, you must make a support call according to the procedures outlined in the Support Call Process. You will receive a support case number.

b. Our Responsibilities

When our support team receives a call from you that Downtime has occurred or is occurring, we will work with you to identify the cause of the Downtime (including whether it may be the result of Planned



Downtime, a Client Error Incident, Denial of Service attack or Force Majeure). We will also work with you to resume normal operations.

c. Client Relief

Our targeted Attainment Goal is 100%. You may be entitled to credits as indicated in the Client Relief Schedule found below. Your relief credit is calculated as a percentage of the SaaS fees paid for the calendar quarter.

In order to receive relief credits, you must submit a request through one of the channels listed in our Support Call Process within fifteen days (15) of the end of the applicable quarter. We will respond to your relief request within thirty (30) day(s) of receipt.

The total credits confirmed by us will be applied to the SaaS Fee for the next billing cycle. Issuing of such credit does not relieve us of our obligations under the Agreement to correct the problem which created the service interruption.

Client Relief Schedule			
Actual Attainment	Client Relief		
99.99% - 99.50%	Remedial action will be taken		
99.49% - 98.50%	2%		
98.49% - 97.50%	4%		
97.49% - 96.50%	6%		
96.49% - 95.50%	8%		
Below 95.50%	10%		

\* Notwithstanding language in the Agreement to the contrary, Recovery Point Objective is one (1) hour.

### IV. Maintenance Notifications

We perform Standard Maintenance during limited windows that are historically known to be reliably low-traffic times. If and when maintenance is predicted to occur during periods of higher traffic, we will provide advance notice of those windows and will coordinate to the greatest extent possible with you.

Not all maintenance activities will cause application unavailability. However, if Tyler anticipates that activities during a Standard or Emergency Maintenance window may make the Tyler Software unavailable, we will provide advance notice, as reasonably practicable that the Tyler Software will be unavailable during the maintenance window.





## Exhibit C Schedule 1 Support Call Process

### **Support Channels**

Tyler Technologies, Inc. provides the following channels of software support for authorized users\*:

- (1) On-line submission (portal) for less urgent and functionality-based questions, users may create support incidents through the Tyler Customer Portal available at the Tyler Technologies website. A built-in Answer Panel provides users with resolutions to most "how-to" and configuration-based questions through a simplified search interface with machine learning, potentially eliminating the need to submit the support case.
- (2) Email for less urgent situations, users may submit emails directly to the software support group.
- (3) Telephone for urgent or complex questions, users receive toll-free, telephone software support.

\* Channel availability may be limited for certain applications.

#### Support Resources

A number of additional resources are available to provide a comprehensive and complete support experience:

- (1) Tyler Website www.tylertech.com for accessing client tools, documentation, and other information including support contact information.
- (2) Tyler Search -a knowledge based search engine that lets you search multiple sources simultaneously to find the answers you need, 24x7.
- (3) Tyler Community –provides a venue for all Tyler clients with current maintenance agreements to collaborate with one another, share best practices and resources, and access documentation.
- (4) Tyler University online training courses on Tyler products.

### Support Availability

Tyler Technologies support is available during the local business hours of 8 AM to 5 PM (Monday – Friday) across four US time zones (Pacific, Mountain, Central and Eastern). Tyler's holiday schedule is outlined below. There will be no support coverage on these days.

New Year's Day	Labor Day
Martin Luther King, Jr. Day	Thanksgiving Day
Memorial Day	Day after Thanksgiving
Independence Day	Christmas Day

For support teams that provide after-hours service, we will provide you with procedures for contacting support staff after normal business hours for reporting Priority Level 1 Defects only. Upon receipt of



such a Defect notification, we will use commercially reasonable efforts to meet the resolution targets set forth below.

We will also make commercially reasonable efforts to be available for one pre-scheduled Saturday of each month to assist your IT staff with applying patches and release upgrades, as well as consulting with them on server maintenance and configuration of the Tyler Software environment.

## **Incident Handling**

## Incident Tracking

Every support incident is logged into Tyler's Customer Relationship Management System and given a unique case number. This system tracks the history of each incident. The case number is used to track and reference open issues when clients contact support. Clients may track incidents, using the case number, through Tyler's Customer Portal or by calling software support directly.

## Incident Priority

Each incident is assigned a priority level, which corresponds to the Client's needs. Tyler and the Client will reasonably set the priority of the incident per the chart below. This chart is not intended to address every type of support incident, and certain "characteristics" may or may not apply depending on whether the Tyler software has been deployed on customer infrastructure or the Tyler cloud. The goal is to help guide the Client towards clearly understanding and communicating the importance of the issue and to describe generally expected response and resolution targets in the production environment only.

References to a "confirmed support incident" mean that Tyler and the Client have successfully validated the reported Defect/support incident.

Priority Level	Characteristics of Support Incident	Resolution Targets*
1 Critical	Support incident that causes (a) complete application failure or application unavailability; (b) application failure or unavailability in one or more of the client's remote location; or (c) systemic loss of multiple essential system functions.	Tyler shall provide an initial response to Priority Level 1 incidents within one (1) business hour of receipt of the incident. Once the incident has been confirmed, Tyler shall use commercially reasonable efforts to resolve such support incidents or provide a circumvention procedure within one (1) business day. For non-hosted customers, Tyler's responsibility for lost or corrupted data is limited to assisting the Client in restoring its last available database.



Priority Level	Characteristics of Support Incident	Resolution Targets*
2 High	Support incident that causes (a) repeated, consistent failure of essential functionality affecting more than one user or (b) loss or corruption of data.	Tyler shall provide an initial response to Priority Level 2 incidents within four (4) business hours of receipt of the incident. Once the incident has been confirmed, Tyler shall use commercially reasonable efforts to resolve such support incidents or provide a circumvention procedure within ten (10) business days. For non-hosted customers, Tyler's responsibility for loss or corrupted data is limited to assisting the Client in restoring its last available database.
3 Medium	Priority Level 1 incident with an existing circumvention procedure, or a Priority Level 2 incident that affects only one user or for which there is an existing circumvention procedure.	Tyler shall provide an initial response to Priority Level 3 incidents within one (1) business day of receipt of the incident. Once the incident has been confirmed, Tyler shall use commercially reasonable efforts to resolve such support incidents without the need for a circumvention procedure with the next published maintenance update or service pack, which shall occur at least quarterly. For non-hosted customers, Tyler's responsibility for lost or corrupted data is limited to assisting the Client in restoring its last available database.
4 Non- critical	Support incident that causes failure of non-essential functionality or a cosmetic or other issue that does not qualify as any other Priority Level.	Tyler shall provide an initial response to Priority Level 4 incidents within two (2) business days of receipt of the incident. Once the incident has been confirmed, Tyler shall use commercially reasonable efforts to resolve such support incidents, as well as cosmetic issues, with a future version release.

<sup>\*</sup>*Response and Resolution Targets may differ by product or business need* 

## Incident Escalation

If Tyler is unable to resolve any priority level 1 or 2 defect as listed above or the priority of an issue has elevated since initiation, you may escalate the incident to the appropriate resource, as outlined by each product support team. The corresponding resource will meet with you and any Tyler staff to establish a mutually agreeable plan for addressing the defect.

## Remote Support Tool

Some support calls may require further analysis of the Client's database, processes or setup to diagnose a problem or to assist with a question. Tyler will, at its discretion, use an industry-standard remote support tool. Tyler's support team must have the ability to quickly connect to the Client's system and view the site's setup, diagnose problems, or assist with screen navigation. More information about the remote support tool Tyler uses is available upon request.



Exhibit D



# Exhibit D Third Party Terms

REMAINDER OF PAGE INTENTIONALLY LEFT BLANK





## Exhibit D Schedule 1 Hyperlinked Terms

Mobile Eyes Terms. Your use of Tyler's MobileEyes solutions is subject to the terms found here: https://www.tylertech.com/terms/mobileeyes-third-party-terms. By signing a Tyler Agreement or Order Form, or accessing, installing, or using the MobileEyes solution, you agree that you have read, understood, and agree to such terms.

Pattern Stream Terms. Your use of Pattern Stream software and services is subject to the terms found here: https://www.tylertech.com/terms/finite-matters-ltd-consolidated-terms. By signing a Tyler Agreement or Order Form, or accessing, installing, or using Pattern Stream software or services, you agree that you have read, understood, and agree to such terms.

Quatred Terms. Your use of Quatred solutions is subject to the End User License Agreement terms found here: https://www.quatred.com/eula. By signing a Tyler Agreement or Order Form, or accessing, installing, or using Quatred solutions provided to you by Tyler, you agree that you have read, understood, and agree to such terms.

ThinPrint Terms. Your use of Tyler Forms software and forms is subject to the End User License Agreement terms for ThinPrint Engine, ThinPrint License Server, and Connected Gateway found here: https://www.thinprint.com/en/legal-notes/eula/. By signing a Tyler Agreement or Order Form, or accessing, installing, or using Tyler Forms software or forms, you agree that you have read, understood, and agree to such terms.

Twilio Acceptable Use Policy. Your use of the Tyler solutions listed below includes functionality provided by a Third Party Developer, Twilio. Your rights, and the rights of any of your end users, to use said functionality are subject to the terms of the Twilio Acceptable Use Policy, available at http://www.twilio.com/legal/aup. By signing a Tyler Agreement or Order Form, or accessing, installing, or using any such Tyler solution, you certify that you have reviewed, understand and agree to said terms. Tyler hereby disclaims any and all liability related to your or your end user's failure to abide by the terms of the Twilio Acceptable Use Policy. Any liability for failure to abide by said terms shall rest solely with the person or entity whose conduct violated said terms.

- Electronic Warrants
- Modria
- Odyssey Notifications Add On (text notifications)
- ReadySub
- Tyler Notify
- Tyler Jury Manager
- Tyler Supervision
- Virtual Court



Exhibit E



## Exhibit E Statement of Work

[REMAINDER OF PAGE INTENTIONALLY BLANK]





# Jackson County, North Carolina

# SOW from Tyler Technologies, Inc.

## 6/28/2023

Presented to: Tiffany Qualls 538 Scotts Creek Road Sylva, North Carolina 28779

Contact: Garth Magness Email: Garth.Magness@TylerTech.com 2530 Sever Road, Suite 200, Lawrenceville, GA 30043

## Table of Contents

PART 1	EXECUTIVE SUMMARY 1
1. Proje	ect Overview
1.1	Introduction
1.1	Project Goals
1.2	Methodology
1.3	Methodology
PART 2	PROJECT FOUNDATION
2. Proje	ect Governance
3. Proje	ect Scope Control
3.1	Managing Scope and Project Change 4
3.2	Change Control
3.3	Change Request Management 4
4. Acce	ptance Process
5. Role	s and Responsibilities6
5.1	Tyler Roles & Responsibilities
5.1.1	L Tyler Executive Manager
5.1.2	2 Tyler Implementation Manager
5.1.3	3 Tyler Project Manager
5.1.4	Tyler Implementation Consultant
5.1.5	5 Tyler Sales
5.1.6	5 Tyler Technical Services
5.1.7	7 Tyler API Services
5.2	Jackson County Roles & Responsibilities
5.2.1	Jackson County Executive Sponsor
5.2.2	2 Jackson County Steering Committee
5.2.3	Jackson County Project Manager
5.2.4	Jackson County Functional Leads 11
5.2.5	Jackson County Power Users
5.2.6	Jackson County End Users
5.2.7	Jackson County Technical Lead
5.2.8	Jackson County Change Management Lead 13
PART 3	PROJECT PLAN 14
6. Proje	ect Stages14
6.1	Initiate and Plan
6.1.1	Initial Coordination
6.1.2	2 Project/Phase Planning



6.1.3	Infrastructure Planning	17
6.1.4	Stakeholder Meeting	
6.1.5	GIS Preparation	19
6.1.6	Control Point 1: Initiate & Plan Stage Acceptance	20
6.2 As	ssess & Define	21
6.2.1	Solution Orientation	21
6.2.2	Current & Future State Analysis	21
6.2.3	Conversion Assessment	23
6.2.4	Intentionally left blank	24
6.2.5	Intentionally left blank	
6.2.6	Control Point 2: Assess & Define Stage Acceptance	
6.3 Pr	epare Solution	24
6.3.1	Initial System Deployment	
6.3.2	Configuration	25
6.3.3	Process Refinement	
6.3.4	Conversion Delivery	
6.3.5	Intentionally left blank	30
6.3.6	Intentionally left blank	30
6.3.7	Control Point 3: Prepare Solution Stage Acceptance	
6.4 Pr	oduction Readiness	30
6.4.1	Solution Validation	
6.4.2	Go-Live Readiness	
6.4.3	End User Training	
6.4.4	Control Point 4: Production Readiness Stage Acceptance	
	oduction	
6.5.1	Go-Live	
6.5.2	Transition to Client Services	
6.5.3	Post Go-Live Activities	
6.5.4	Control Point 5: Production Stage Acceptance	
	ose	_
6.6.1	Phase Closeout	
6.6.2	Project Closeout	
6.6.3	Control Point 6: Close Stage Acceptance	40
7. Genera	al Assumptions	40
	oject	
	rganizational Change Management	
	esources and Scheduling	
	ata	
	cilities	
8. Glossa	ry	43
<b></b>		
PART 4: A	PPENDICES	
9. Convei	sion	46



9.1 Da	ata Conversion Process for Enterprise Permitting & Licensing Enterprise Server	. 46
9.1.1	Overview	. 46
9.1.2	Modularized Design	. 46
9.1.3	Required Fields	. 46
9.1.4	Custom Fields (any fields not available in the master table for the module in question)	. 46
9.1.5	Gap Handling (where legacy data doesn't fit anywhere within EG_Template)	. 47
9.1.6	Contacts	. 47
9.1.7	Multiple Legacy Data Sources	. 47
9.1.8	Overall Architecture of Conversion	. 47
9.1.9	Progression of Conversion Development Process	. 49
9.1.10	Progression of Final Conversion Cutover Process (Go-Live)	. 50
9.1.11	Data Import Areas	. 50
10. Addi	itional Appendices	53
	tentionally left blank	
11. Proje	ect Timeline	54
11.1 En	nterprise Permitting & Licensing 16 Month Timeline	. 54
11.2 En	nvironmental Health Implementation Timeline	. 55



# Part 1: Executive Summary

## 1. Project Overview

## 1.1 Introduction

Tyler Technologies ("Tyler") is the largest and most established provider of integrated software and technology services focused solely on the public sector. Tyler's end-to-end solutions empower public sector entities including local, state, provincial and federal government, to operate more efficiently and connect more transparently with their constituents and with each other. By connecting data and processes across disparate systems, Tyler's solutions transform how clients gain actionable insights that solve problems in their communities.

## 1.2 Project Goals

This Statement of Work ("SOW") documents the methodology, implementation stages, activities, and roles and responsibilities, and project scope listed in the Investment Summary of the Agreement between Tyler and the Jackson County (collectively the "Project").

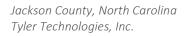
The overall goals of the project are to:

- Successfully implement the contracted scope on time and on budget
- Increase operational efficiencies and empower users to be more productive
- Improve accessibility and responsiveness to external and internal customer needs
- Overcome current challenges and meet future goals
- Providing a single, comprehensive, and integrated solution to manage business functions
- Provide a user-friendly user interface to promote system use and productivity
- Streamline business processes through automation, integration, and workflows
- Eliminate redundant data entry

## 1.3 Methodology

This is accomplished by the Jackson County and Tyler working as a partnership and Tyler utilizing its depth of implementation experience. While each Project is unique, all will follow Tyler's six-stage methodology. Each of the six stages is comprised of multiple work packages, and each work package includes a narrative description, objectives, tasks, inputs, outputs/deliverables, assumptions, and a responsibility matrix.

Tailored specifically for Tyler's public sector clients, the project methodology contains Stage Acceptance Control Points throughout each Phase to ensure adherence to scope, budget, timeline controls, effective communications, and quality standards. Clearly defined, the project methodology repeats consistently across Phases, and is scaled to meet the Jackson County's complexity and organizational needs.



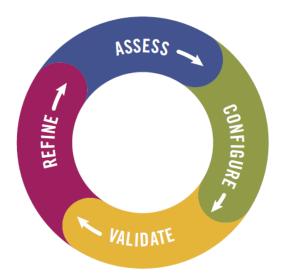


## Tyler's Six Stage Project Methodology



The methodology adapts to both single-phase and multiple-phase projects.

To achieve Project success, it is imperative that both the Jackson County and Tyler commit to including the necessary leadership and governance. During each stage of the Project, it is expected that the Jackson County and Tyler Project teams work collaboratively to complete tasks. An underlying principle of Tyler's Implementation process is to employ an iterative model where the Jackson County's business processes are assessed, configured, validated, and refined cyclically in line with the project budget. This approach is used in multiple stages and work packages as illustrated in the graphic below.



## **Iterative Project Model**

The delivery approach is systematic, which reduces variability and mitigates risks to ensure Project success. As illustrated, some stages, along with work packages and tasks, are intended to be overlapping by nature to complete the Project efficiently and effectively.



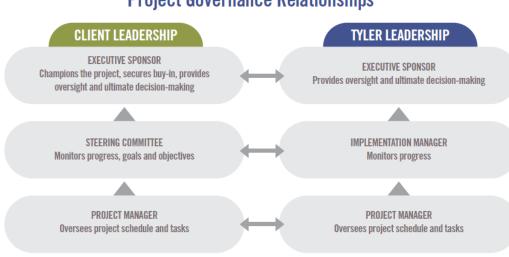
# Part 2: Project Foundation

## 2. Project Governance

Project governance is the management framework within which Project decisions are made. The role of Project governance is to provide a decision-making approach that is logical, robust, and repeatable. This allows organizations to have a structured approach for conducting its daily business in addition to project related activities.

This section outlines the resources required to meet the business needs, objectives, and priorities for the Project, communicate the goals to other Project participants, and provide support and guidance to accomplish these goals. Project governance defines the structure for escalation of issues and risks, Change Control review and authority, and Organizational Change Management activities. Throughout the Statement of Work Tyler has provided RACI Matrices for activities to be completed throughout the implementation which will further outline responsibilities of different roles in each stage. Further refinement of the governance structure, related processes, and specific roles and responsibilities occurs during the Initiate & Plan Stage.

The chart below illustrates an overall team perspective where Tyler and the Jackson County collaborate to resolve Project challenges according to defined escalation paths. If project managers do not possess authority to determine a solution, resolve an issue, or mitigate a risk, Tyler implementation management and the Jackson County Steering Committee become the escalation points to triage responses prior to escalation to the Jackson County and Tyler executive sponsors. As part of the escalation process, each Project governance tier presents recommendations and supporting information to facilitate knowledge transfer and issue resolution. The Jackson County and Tyler executive sponsors serve as the final escalation point.



## **Project Governance Relationships**

Jackson County, North Carolina Tyler Technologies, Inc.



## 3. Project Scope Control

## 3.1 Managing Scope and Project Change

Project Management governance principles contend that there are three connected constraints on a Project: budget, timeline, and scope. These constraints, known as the "triple constraints" or project management triangle, define budget in terms of financial cost, labor costs, and other resource costs. Scope is defined as the work performed to deliver a product, service or result with the specified features and functions, while time is simply defined as the schedule. The Triple Constraint theory states that if you change one side of the triangle, the other two sides must be correspondingly adjusted. For example, if the scope of the Project is increased, cost and time to complete will also need to increase. The Project and executive teams will need to remain cognizant of these constraints when making impactful decisions to the Project. A simple illustration of this triangle is included here, showing the connection of each item and their relational impact to the overall Scope.



A pillar of any successful project is the ability to properly manage scope while allowing the appropriate level of flexibility to incorporate approved changes. Scope and changes within the project will be managed using the change control process outlined in the following section.

## 3.2 Change Control

It may become necessary to change the scope of this Project due to unforeseeable circumstances (e.g., new constraints or opportunities are discovered). This Project is being undertaken with the understanding that Project scope, schedule, and/or cost may need to change to produce optimal results for stakeholders. Changes to contractual requirements will follow the change control process specified in the final contract, and as described below.

## 3.3 Change Request Management

Should the need for a change to Project scope, schedule, and/or cost be identified during the Project, the change will be brought to the attention of the Steering Committee and an assessment of the change will occur. While such changes may result in additional costs and delays relative to the schedule, some changes may result in less cost to the Jackson County; for example, the Jackson County may decide it no longer needs a deliverable originally defined in the Project. The Change Request will include the following information:



Page | 4

- The nature of the change.
- A good faith estimate of the additional cost or associated savings to the Jackson County, if any.
- The timetable for implementing the change.
- The effect on and/or risk to the schedule, resource needs or resource responsibilities.

The Jackson County will use its good faith efforts to either approve or disapprove any Change Request within ten (10) Business Days (or other period as mutually agreeable between Tyler and the Jackson County). Any changes to the Project scope, budget, or timeline must be documented and approved in writing using a Change Request form. These changes constitute a formal amendment to the Statement of Work and will supersede any conflicting term in the Statement of Work.

## **Change Request Process**



Estimate provided to client,

otherwise reason for denial

provided

Including addition of new tasks

that result from the change

Jackson County, North Carolina Tyler Technologies, Inc.



## 4. Acceptance Process

The implementation of a Project involves many decisions to be made throughout its lifecycle. Decisions will vary from higher level strategy decisions to smaller, detailed Project level decisions. It is critical to the success of the Project that each Jackson County office or department designates specific individuals for making decisions on behalf of their offices or departments.

Both Tyler and the Jackson County will identify representative project managers. These individuals will represent the interests of all stakeholders and serve as the primary contacts between the two organizations.

The coordination of gaining Jackson County feedback and approval on Project deliverables will be critical to the success of the Project. The Jackson County project manager will strive to gain deliverable and decision approvals from all authorized Jackson County representatives. Given that the designated decision-maker for each department may not always be available, there must be a designated proxy for each decision point in the Project. Assignment of each proxy will be the responsibility of the leadership from each Jackson County department. The proxies will be named individuals that have the authorization to make decisions on behalf of their department.

The following process will be used for accepting Deliverables and Control Points:

- The Jackson County shall have five (5) business days from the date of delivery, or as otherwise mutually agreed upon by the parties in writing, to accept each Deliverable or Control Point. If the Jackson County does not provide acceptance or acknowledgement within five (5) business days, or the otherwise agreed upon timeframe, not to be unreasonably withheld, Tyler deems the Deliverable or Control Point as accepted.
- If the Jackson County does not agree the Deliverable or Control Point meets requirements, the Jackson County shall notify Tyler project manager(s), in writing, with reasoning within five (5) business days, or the otherwise agreed-upon timeframe, not to be unreasonably withheld, of receipt of the Deliverable.
- Tyler shall address any deficiencies and redeliver the Deliverable or Control Point. The Jackson County shall then have two (2) business days from receipt of the redelivered Deliverable or Control Point to accept or again submit written notification of reasons for rejecting the milestone. If the Jackson County does not provide acceptance within two (2) business days, or the otherwise agreed upon timeframe, not to be unreasonably withheld, Tyler deems the Deliverable or Control Point as accepted.

## 5. Roles and Responsibilities

The following defines the roles and responsibilities of each Project resource for the Jackson County and Tyler. Roles and responsibilities may not follow the organizational chart or position descriptions at the Jackson County, but are roles defined within the Project. It is common for individual resources on both the Tyler and Jackson County project teams to fill multiple roles. Similarly, it is common for some roles to be filled by multiple people.

## 5.1 Tyler Roles & Responsibilities

Tyler assigns a project manager prior to the start of each Phase of the Project (some Projects may only be one Phase in duration). Additional Tyler resources are assigned as the schedule develops and as needs arise.





## 5.1.1 Tyler Executive Manager

Tyler executive management has indirect involvement with the Project and is part of the Tyler escalation process. This team member offers additional support to the Project team and collaborates with other Tyler department managers as needed to escalate and facilitate implementation Project tasks and decisions.

- Provides clear direction for Tyler staff on executing on the Project Deliverables to align with satisfying the Jackson County 's overall organizational strategy.
- Authorizes required Project resources.
- Resolves all decisions and/or issues not resolved at the implementation management level as part of the escalation process.
- Acts as the counterpart to the Jackson County 's executive sponsor.

### 5.1.2 Tyler Implementation Manager

- Tyler implementation management has indirect involvement with the Project and is part of the Tyler escalation process. The Tyler project managers consult implementation management on issues and outstanding decisions critical to the Project. Implementation management works toward a solution with the Tyler Project Manager or with Jackson County management as appropriate. Tyler executive management is the escalation point for any issues not resolved at this level.
- Assigns Tyler Project personnel.
- Provides support for the Project team.
- Provides management support for the Project to ensure it is staffed appropriately and staff have necessary resources.
- Monitors Project progress including progress towards agreed upon goals and objectives.

### 5.1.3 Tyler Project Manager

 The Tyler project manager(s) provides oversight of the Project, coordination of Tyler resources between departments, management of the Project budget and schedule, effective risk, and issue management, and is the primary point of contact for all Project related items. As requested by the Jackson County, the Tyler Project Manager provides regular updates to the Jackson County Steering Committee and other Tyler governance members. Tyler Project Manager's role includes responsibilities in the following areas:

#### 5.1.3.1 Contract Management

- Validates contract compliance throughout the Project.
- Ensures Deliverables meet contract requirements.
- Acts as primary point of contact for all contract and invoicing questions.
- Prepares and presents contract milestone sign-offs for acceptance by the Jackson County project manager(s).
- Coordinates Change Requests, if needed, to ensure proper Scope and budgetary compliance.

#### 5.1.3.2 Planning

- Delivers project planning documents.
- Defines Project tasks and resource requirements.
- Develops initial Project schedule and Project Management Plan.

Jackson County, North Carolina Tyler Technologies, Inc.



• Collaborates with the Jackson County project manager(s) to plan and schedule Project timelines to achieve on-time implementation.

#### 5.1.3.3 Implementation Management

- Tightly manages Scope and budget of Project to ensure Scope changes and budget planned versus actual are transparent and handled effectively and efficiently.
- Establishes and manages a schedule and Tyler resources that properly support the Project Schedule and are also in balance with Scope/budget.
- Establishes risk/issue tracking/reporting process between the Jackson County and Tyler and takes all
  necessary steps to proactively mitigate these items or communicate with transparency to the Jackson
  County any items that may impact the outcomes of the Project.
- Collaborates with the Jackson County 's project manager(s) to establish key business drivers and success indicators that will help to govern Project activities and key decisions to ensure a quality outcome of the project.
- Collaborates with the Jackson County 's project manager(s) to set a routine communication plan that will aide all Project team members, of both the Jackson County and Tyler, in understanding the goals, objectives, status, and health of the Project.

#### 5.1.3.4 Resource Management

- Acts as liaison between Project team and Tyler manager(s).
- Identifies and coordinates all Tyler resources across all applications, Phases, and activities including development, forms, installation, reports, implementation, and billing.
- Provides direction and support to Project team.
- Manages the appropriate assignment and timely completion of tasks as defined in the Project Schedule, task list, and Go-Live Checklist.
- Assesses team performance and adjusts as necessary.
- Consulted on in Scope 3rd party providers to align activities with ongoing Project tasks.

### 5.1.4 Tyler Implementation Consultant

- Completes tasks as assigned by the Tyler project manager(s).
- Documents activities for services performed by Tyler.
- Guides the Jackson County through software validation process following configuration.
- Assists during Go-Live process and provides support until the Jackson County transitions to Client Services.
- Facilitates training sessions and discussions with the Jackson County and Tyler staff to ensure adequate discussion of the appropriate agenda topics during the allotted time.
- May provide conversion review and error resolution assistance.

## 5.1.5 Tyler Sales

- Supports Sales to Implementation knowledge transfer during Initiate & Plan.
- Provides historical information, as needed, throughout implementation.
- Participates in pricing activities if additional licensing and/or services are needed.

## 5.1.6 Tyler Technical Services

- Maintains Tyler infrastructure requirements and design document(s).
- Involved in system infrastructure planning/review(s).

Jackson County, North Carolina Tyler Technologies, Inc.



- Provides first installation of licensed software with initial database on servers.
- Supports and assists the project team with technical/environmental issues/needs.
- Deploys Tyler products.
- Provides technical training.
- Conducts GIS Planning.
- Reviews GIS data and provides feedback to the Jackson County.
- Loads Jackson County provided GIS data into the system.

## 5.1.7 Tyler API Services

- Provides training in the use of the API Toolkit.
- Provides consulting services in the use of the API Toolkit to the Jackson County, as the Jackson County builds interfaces.

## 5.2 Jackson County Roles & Responsibilities

Jackson County resources will be assigned prior to the start of each Phase of the Project. One person may be assigned to multiple Project roles.

## 5.2.1 Jackson County Executive Sponsor

The Jackson County executive sponsor provides support to the Project by providing strategic direction and communicating key issues about the Project and its overall importance to the organization. When called upon, the executive sponsor also acts as the final authority on all escalated Project issues. The executive sponsor engages in the Project, as needed, to provide necessary support, oversight, guidance, and escalation, but does not participate in day-to-day Project activities. The executive sponsor empowers the Jackson County steering committee, project manager(s), and functional leads to make critical business decisions for the Jackson County.

- Champions the project at the executive level to secure buy-in.
- Authorizes required project resources.
- Actively participates in organizational change communications.

## 5.2.2 Jackson County Steering Committee

The Jackson County steering committee understands and supports the cultural change necessary for the Project and fosters an appreciation for the Project's value throughout the organization. The steering committee oversees the Jackson County project manager and Project through participation in regular internal meetings. The Jackson County steering committee remains updated on all Project progress, Project decisions, and achievement of Project milestones. The Jackson County steering committee also serves as primary level of issue resolution for the Project.

- Works to resolve all decisions and/or issues not resolved at the project manager level as part of the escalation process.
- Attends all scheduled steering committee meetings.
- Provides support for the project team.
- Assists with communicating key project messages throughout the organization.
- Prioritizes the project within the organization.
- Ensures the project staffed appropriately and that staff have necessary resources.
- Monitors project progress including progress towards agreed upon goals and objectives.



- Has the authority to approve or deny changes impacting the following areas:
  - o Cost
  - o Scope
  - o Schedule
  - o Project Goals
  - o Jackson County Policies
  - o Needs of other client projects

### 5.2.3 Jackson County Project Manager

The Jackson County shall assign project manager(s) prior to the start of this project with overall responsibility and authority to make decisions related to Project Scope, scheduling, and task assignment. The Jackson County Project Manager should communicate decisions and commitments to the Tyler project manager(s) in a timely and efficient manner. When the Jackson County project manager(s) do not have the knowledge or authority to make decisions, he or she engages the necessary resources to participate in discussions and make decisions in a timely fashion to avoid Project delays. The Jackson County project manager(s) are responsible for reporting to the Jackson County steering committee and determining appropriate escalation points.

#### 5.2.3.1 Contract Management

- Validates contract compliance throughout the project.
- Ensures that invoicing and Deliverables meet contract requirements.
- Acts as primary point of contact for all contract and invoicing questions. Collaborates on and approves Change Requests, if needed, to ensure proper scope and budgetary compliance.

#### 5.2.3.2 Planning

- Reviews and accepts project planning documents.
- Defines project tasks and resource requirements for the Jackson County project team.
- Collaborates in the development and approval of the project schedule.
- Collaborates with Tyler project manager(s) to plan and schedule project timelines to achieve on-time implementation.

#### 5.2.3.3 Implementation Management

- Tightly manages project budget and scope.
- Collaborates with Tyler project manager(s) to establish a process and approval matrix to ensure that scope changes and budget (planned versus actual) are transparent and handled effectively and efficiently.
- Collaborates with Tyler project manager to establish and manage a schedule and resource plan that properly supports the project schedule as a whole and is also in balance with scope and budget.
- Collaborates with Tyler project manager(s) to establish risk and issue tracking and reporting process between the Jackson County and Tyler and takes all necessary steps to proactively mitigate these items or communicate with transparency to Tyler any items that may impact the outcomes of the project.
- Collaborates with Tyler project manager(s) to establish key business drivers and success indicators that will help to govern project activities and key decisions to ensure a quality outcome of the project.
- Routinely communicates with both the Jackson County staff and Tyler, aiding in the understanding of goals, objectives, current status, and health of the project by all team members.



 Manages the requirements gathering process and ensure timely and quality business requirements are being provided to Tyler.

5.2.3.4 Resource Management

- Acts as liaison between project team and stakeholders.
- Identifies and coordinates all Jackson County resources across all modules, phases, and activities including data conversions, forms design, hardware and software installation, reports building, and satisfying invoices.
- Provides direction and support to project team.
- Builds partnerships among the various stakeholders, negotiating authority to move the project forward.
- Manages the appropriate assignment and timely completion of tasks as defined.
- Assesses team performance and takes corrective action, if needed.
- Provides guidance to Jackson County technical teams to ensure appropriate response and collaboration with Tyler Technical Support Teams to ensure timely response and appropriate resolution.
- Owns the relationship with in-Scope 3rd party providers and aligns activities with ongoing project tasks.
- Ensures that users have appropriate access to Tyler project toolsets as required.
- Conducts training on proper use of toolsets.
- Validates completion of required assignments using toolsets.

## 5.2.4 Jackson County Functional Leads

- Makes business process change decisions under time sensitive conditions.
- Communicates existing business processes and procedures to Tyler consultants.
- Assists in identifying business process changes that may require escalation.
- Contributes business process expertise for Current & Future State Analysis.
- Identifies and includes additional subject matter experts to participate in Current & Future State Analysis.
- Validates that necessary skills have been retained by end users.
- Provides End Users with dedicated time to complete required homework tasks.
- Acts as an ambassador/champion of change for the new process and provide business process change support.
- Identifies and communicates any additional training needs or scheduling conflicts to the Jackson County project manager.
- Actively participates in all aspects of the implementation, including, but not limited to, the following key activities:
  - o Task completion
  - o Stakeholder Meeting
  - o Project Management Plan development
  - o Schedule development
  - o Maintenance and monitoring of risk register
  - o Escalation of issues
  - Communication with Tyler project team
  - Coordination of Jackson County resources
  - o Attendance at scheduled sessions
  - Change management activities
  - Modification specification, demonstrations, testing and approval assistance



- o Data analysis assistance
- o Decentralized end user training
- o Process testing
- o Solution Validation

### 5.2.5 Jackson County Power Users

- Participate in project activities as required by the project team and project manager(s).
- Provide subject matter expertise on the Jackson County business processes and requirements.
- Act as subject matter experts and attend Current & Future State Analysis sessions as needed.
- Attend all scheduled training sessions.
- Participate in all required post-training processes as needed throughout project.
- Test all application configuration to ensure it satisfies business process requirements.
- Become application experts.
- Participate in Solution Validation.
- Adopt and support changed procedures.
- Complete all deliverables by the due dates defined in the project schedule.
- Demonstrate competency with Tyler products processing prior to Go-live.
- Provide knowledge transfer to the Jackson County staff during and after implementation.
- Participate in conversion review and validation.

### 5.2.6 Jackson County End Users

- Attend all scheduled training sessions.
- Become proficient in application functions related to job duties.
- Adopt and utilize changed procedures.
- Complete all deliverables by the due dates defined in the project schedule.
- Utilize software to perform job functions at and beyond Go-live.

## 5.2.7 Jackson County Technical Lead

- Coordinates updates and releases with Tyler as needed.
- Coordinates the copying of source databases to training/testing databases as needed for training days.
- Coordinates and adds new users, printers and other peripherals as needed.
- Validates that all users understand log-on process and have necessary permission for all training sessions.
- Coordinates interface development for Jackson County third party interfaces.
- Develops or assists in creating reports as needed.
- Ensures on-site system meets specifications provided by Tyler.
- Assists with software installation as needed.
- Extracts and transmits conversion data and control reports from the Jackson County's legacy system per the conversion schedule set forth in the project schedule.

#### 5.2.7.1 Jackson County GIS

- Participates in GIS planning activities.
- Responsible for management and maintenance of Jackson County GIS infrastructure and data.
- Ensures GIS data/service endpoints are in alignment with Tyler software requirements.
- Provides Tyler implementation team with GIS data/service access information.



#### 5.2.7.2 Jackson County Upgrade Coordination

- Becomes familiar with the software upgrade process and required steps.
- Becomes familiar with Tyler's releases and updates.
- Utilizes Tyler resources to stay abreast of the latest Tyler releases and updates, as well as the latest helpful tools to manage the Jackson County's software upgrade process.
- Assists with the software upgrade process during implementation.
- Manages software upgrade activities post-implementation.
- Manages software upgrade plan activities.
- Coordinates software upgrade plan activities with Jackson County and Tyler resources.
- Communicates changes affecting users and department stakeholders.
- Obtains department stakeholder acceptance to upgrade production environment.

## 5.2.8 Jackson County Change Management Lead

- Validates that users receive timely and thorough communication regarding process changes.
- Provides coaching to supervisors to prepare them to support users through the project changes.
- Identifies the impact areas resulting from project activities and develops a plan to address them proactively.
- Identifies areas of resistance and develops a plan to reinforce the change.
- Monitors post-production performance and new process adherence.

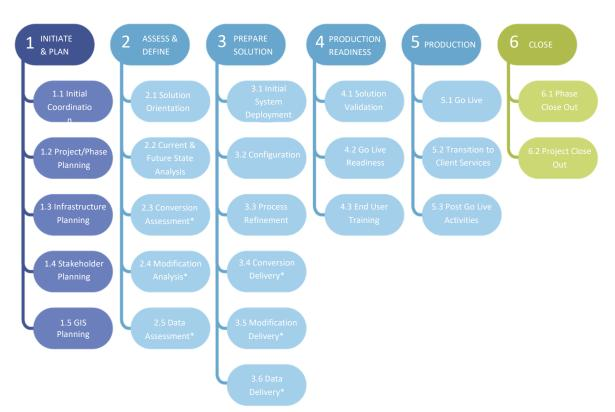


# Part 3: Project Plan

## 6. Project Stages

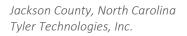
#### Work Breakdown Structure

The Work Breakdown Structure (WBS) is a hierarchical representation of a Project or Phase broken down into smaller, more manageable components. The top-level components are called "Stages" and the second level components are called "Work Packages". The work packages, shown below each stage, contain the high-level work to be done. The detailed Project Schedule, developed during Project/Phase Planning and finalized during subsequent stages, lists the tasks to be completed within each work package. Each stage ends with a "Control Point", confirming the work performed during that stage of the Project has been accepted by the Jackson County.



# Work Breakdown Structure (WBS)

\*Items noted with an asterisk in the graphic above relate to specific products and services. If those products and services are not included in the scope of the contract, these specific work packages will be noted as "Intentionally Left Blank" in Section 6 of the Statement of Work.





## 6.1 Initiate and Plan

The Initiate and Plan stage involves Project initiation, infrastructure, and planning. This stage creates a foundation for the Project by identifying and establishing sequence and timing for each Phase as well as verifying scope for the Project. This stage will be conducted at the onset of the Project, with a few unique items being repeated for the additional Phases as needed.

## 6.1.1 Initial Coordination

Prior to Project commencement, Tyler management assigns project manager(s). Additional Project resources will be assigned later in the Project as a Project schedule is developed. Tyler provides the Jackson County with initial Project documents used to gather names of key personnel, their functional role as it pertains to the Project, as well as any blackout dates to consider for future planning. the Jackson County gathers the information requested by the provided deadline ensuring preliminary planning and scheduling can be conducted moving the Project forward in a timely fashion. Internally, the Tyler Project Manager(s) coordinate with sales to ensure transfer of vital information from the sales process prior to scheduling a Project Planning Meeting with the Jackson County's team. During this step, Tyler will work with the Jackson County to establish the date(s) for the Project and Phase Planning session.

- Formally launch the project.
- Establish project governance.
- Define and communicate governance for Tyler.
- Identify Jackson County project team.

STAGE 1	Init	ial Co	oord	inatio	on												
	Tyle	er							Jackson County								
RACI MATRIX KEY: R = Responsible A = Accountable C = Consulted I = Informed	Executive Manager	Implementation Manager	Project Manager	Implementation Consultant	Data Experts	Modification Services	Technical Services	Client Services	Executive Sponsor	Steering Committee	Project Manager	Functional Leads	Change Management Leads	Subject Matter Experts (Power	Department Heads	End Users	Technical Leads
Tyler project team is assigned	А	R	С	1	1	1	T		I		I						
Jackson County project team is assigned									А	I	R	I	I	I			
Provide initial project documents to the Jackson County		А	R	С			С		I		I						
Gather preliminary information requested			Ι						А		R	С		С		С	С
Sales to implementation knowledge transfer		А	R	I	I	I	I				I						



Create Project Portal to store									
project artifacts and facilitate	А	R				1			
communication									

Inputs	Contract documents
	Statement of Work
Outputs/Deliverables	Working initial project documents
	Project portal

Project activities begin after the agreement has been fully executed.

### 6.1.2 Project/Phase Planning

Project and Phase planning provides an opportunity to review the contract, software, data conversions and services purchased, identify applications to implement in each Phase (if applicable), and discuss implementation timeframes.

During this work package Tyler will work with the Jackson County to coordinate and plan a formal Project planning meeting(s). This meeting signifies the start of the Project and should be attended by all Jackson County Project team members and the Tyler Project Manager. The meeting provides an opportunity for Tyler to introduce its implementation methodology, terminology, and Project management best practices to the Jackson County's Project Team. This will also present an opportunity for project managers and Project sponsors to begin to discuss Project communication, metrics, status reporting and tools to be used to measure Project progress and manage change.

Tyler will work with the Jackson County Project Team to prepare and deliver the Project Management Plan as an output of the planning meeting. This plan will continue to evolve and grow as the Project progresses and will describe how the project will be executed, monitored, and controlled.

During project planning, Tyler will introduce the tools that will be used throughout the implementation. Tyler will familiarize the Jackson County with these tools during project planning and make them available for review and maintenance as applicable throughout the project. Some examples are Solution validation plan, issue log, and go-live checklist.

STAGE 1	Project/Phase Planning	
	Tyler	Jackson County





RACI MATRIX KEY: R = Responsible A = Accountable C = Consulted I = Informed	Executive Manager	Implementation Manager	Project Manager	Implementation Consultant	Data Experts	Modification Services	Technical Services	Client Services	Executive Sponsor	Steering Committee	Project Manager	Functional Leads	Change Management Leads	Subject Matter Experts (Power	Department Heads	End Users	Technical Leads
Schedule and conduct planning session(s)		А	R						I		С	С	I				
Develop Project Management Plan		А	R						I		С	С	I				
Develop initial project schedule		А	R	I	I	I	I		I	Ι	С	С	I	I	С		

Inputs	Contract documents
	Statement of Work
	Guide to Starting Your Project

Outputs / Deliverables		Acceptance Criteria [only] for Deliverables
	Project Management Plan	Delivery of document
	Project Operational Plan	Delivery of document
	Initial Project Schedule	Jackson County provides acceptance of schedule based on resource availability,
		project budget, and goals.

• Jackson County has reviewed and completed the Guide to Starting Your Project document.

## 6.1.3 Infrastructure Planning

Procuring required hardware and setting it up properly is a critical part of a successful implementation. This task is especially important for Tyler-hosted/SaaS deployment models. Tyler will be responsible for building the environments for a hosted/SaaS deployment, unless otherwise identified in the Agreement. Tyler will install Licensed Software on application server(s) or train the Jackson County to install License Software. The Jackson County is responsible for the installation and setup of all peripheral devices.

- Ensure the Jackson County's infrastructure meets Tyler's application requirements.
- Ensure the Jackson County's infrastructure is scheduled to be in place and available for use on time.

STAGE 1	Infrastructure Planning	
	Tyler	Jackson County



RACI MATRIX KEY: R = Responsible A = Accountable C = Consulted I = Informed	Executive Manager	Implementation Manager	Project Manager	Implementation Consultant	Data Experts	Modification Services	Technical Services	Client Services	Executive Sponsor	Steering Committee	Project Manager	Functional Leads	Change Management Leads	Subject Matter Experts	Department Heads	End Users	Technical Leads
Provide Infrastructure																	
Requirements and Design		А	R		С		С				T						1
Document																	
Initial Infrastructure		А	R		С		С				С						С
Meeting		~	IX.		C		C				J						C
*Schedule SaaS		А	R				С										
Environment Availability		А	ĸ				C				1						
*Schedule Hardware to																	
be Available for			1				1		А		R						С
Installation																	
Schedule Installation of		^	D				C										
All Licensed Software		А	R				С				1						
Infrastructure Audit		А	R				С				1						С

\*if applicable, please review the contract/investment summary for details

Inputs	Initial Infrastructure Requirements and Design D	ocument
Outputs /		Acceptance Criteria [only] for Deliverables
Deliverables		
	Completed Infrastructure Requirements and	Delivery of Document
	Design Document	
	Infrastructure Audit	System Passes Audit Criteria

## 6.1.4 Stakeholder Meeting

Communication of the Project planning outcomes to the Jackson County Project team, executives and other key stakeholders is vital to Project success. The Stakeholder meeting is a strategic activity to inform, engage, gain commitment, and instill confidence in the Jackson County team. During the meeting, the goals and objectives of the Project will be reviewed along with detail on Project scope, implementation methodology, roles and responsibilities, Project timeline and schedule, and keys to Project success.

- Formally present and communicate the project activities and timeline.
- Communicate project expectations.

STAGE 1	Stakeholder Meeting	
	Tyler	Jackson County



RACI MATRIX KEY: R = Responsible A = Accountable C = Consulted I = Informed	Executive Manager	Implementation Manager	Project Manager	Implementation Consultant	Data Experts	Modification Services	Technical Services	Client Services	Executive Sponsor	Steering Committee	Project Manager	Functional Leads	Change Management Leads	Subject Matter Experts (Power	Department Heads	End Users	Technical Leads
Create Stakeholder Meeting Presentation	T	А	R	I	I				I	I	С		I				
Review Stakeholder Meeting Presentation		I	С						А		R		С				
Perform Stakeholder Meeting Presentation	T	А	R	I	I				Ι	I	С	1	I	I	Ι	Ι	I

Inputs	Agreement
	SOW
	Project Management Plan

Outputs / Deliverables		Acceptance Criteria [only] for Deliverables
	Stakeholder Meeting Presentation	

None

## 6.1.5 GIS Preparation

GIS data is a core part of many Tyler applications. Other Jackson County offices/products may also use this data and have different GIS requirements. A key focus of this preparation will be the process for developing the GIS data for use with Tyler applications. This can be an iterative process, so it is important to begin preparation early.

- Identify all Jackson County GIS data sources and formats.
- Tyler to understand the Jackson County's GIS needs and practices.
- Ensure the Jackson County's GIS data meets Tyler product requirements.

STAGE 1	GIS Preparation	
	Tyler	Jackson County



RACI MATRIX KEY: R = Responsible A = Accountable C = Consulted I = Informed	Executive Manager	Implementation Manager	Project Manager	Implementation Consultant	ata Experts	Modification Services	echnical Services	Client Services	Executive Sponsor	Steering Committee	Project Manager	-unctional Leads	Change Management Leads	Subject Matter Experts (Power	Department Heads	End Users	Technical Leads
Initial GIS Planning Meeting		A	R				С				С						С
Determine all GIS Data Sources			T				I		А		R						С
Provide Source GIS Data			1				1		А		R						С
Review GIS Data and Provide Feedback		А	R				С				I						С

Inputs GIS Requirements Document

Outputs / Deliverables		Acceptance Criteria [only] for Deliverables
	Production Ready Map Data	Meets Tyler GIS Requirements.

#### Work package assumptions:

- GIS data provided to Tyler is accurate and complete.
- GIS data provided to Tyler is current.
- Jackson County is responsible for maintaining the GIS data.

### 6.1.6 Control Point 1: Initiate & Plan Stage Acceptance

Acceptance criteria for this stage includes completion of all criteria listed below.

Note: Advancement to the Assess & Define stage is not dependent upon Tyler's receipt of this stage acceptance.

#### Initiate & Plan Stage Deliverables:

- Project Management Plan
- Initial Project Schedule

#### Initiate & Plan stage acceptance criteria:

- All stage deliverables accepted based on acceptance criteria previously defined
- Project governance defined
- Project portal made available to the Jackson County
- Stakeholder meeting complete
- GIS Data Production Ready
- Completed Infrastructure Requirements and Design Document
- System Passes Infrastructure Audit (as applicable)

Jackson County, North Carolina Tyler Technologies, Inc.



## 6.2 Assess & Define

The Assess & Define stage will provide an opportunity to gather information related to current Jackson County business processes. This information will be used to identify and define business processes utilized with Tyler software. The Jackson County collaborates with Tyler providing complete and accurate information to Tyler staff and assisting in analysis, understanding current workflows and business processes.

## 6.2.1 Solution Orientation

The Solution Orientation provides the Project stakeholders a high-level understanding of the solution functionality prior to beginning the current and future state analysis. The primary goal is to establish a foundation for upcoming conversations regarding the design and configuration of the solution.

Tyler utilizes a variety of tools for the Solution Orientation, focusing on Jackson County team knowledge transfer such as: eLearning, documentation, or walkthroughs. The Jackson County team will gain a better understanding of the major processes and focus on data flow, the connection between configuration options and outcome, integration, and terminology that may be unique to Tyler's solution.

Objectives:

- Provide a basic understanding of system functionality.
- Prepare the Jackson County for current and future state analysis.

STAGE 2	Solu	ution	Orier	ntatic	n												
	Tyle	r							Jack	son C	ounty	,					
RACI MATRIX KEY: R = Responsible A = Accountable C = Consulted I = Informed	Executive Manager	Implementation Manager	Project Manager	Implementation Consultant	Data Experts	Modification Services	Technical Services	Client Services	Executive Sponsor	Steering Committee	Project Manager	Functional Leads	Change Management Leads	Subject Matter Experts (Power	Department Heads	End Users	Technical Leads
Provide pre-requisites			А	R							1	1		1	1		1
Complete pre-requisites											А	R		С			С
Conduct orientation			А	R							1	1		Ι	1		1

Inputs	Solution orientation materials
	Training Plan

## 6.2.2 Current & Future State Analysis

The Current & Future State Analysis provides the Project stakeholders and Tyler an understanding of process changes that will be achieved with the new system.

The Jackson County and Tyler will evaluate current state processes, options within the new software, pros and cons of each based on current or desired state and make decisions about the future state configuration and processing. This may occur before or within the same timeframe as the configuration work package. The options within the new software will be limited to the scope of this implementation and will make use of standard Tyler functionality.

The Jackson County will adopt the existing Tyler solution wherever possible to avoid project schedule and quality risk from over customization of Tyler products. It is the Jackson County's responsibility to verify that in-scope requirements are being met throughout the implementation if functional requirements are defined as part of the contract. The following guidelines will be followed when evaluating if a modification to the product is required:

- A reasonable business process change is available.
- Functionality exists which satisfies the requirement.
- Configuration of the application satisfies the requirement.
- An in-scope modification satisfies the requirement.

Requirements that are not met will follow the agreed upon change control process and can have impacts on the project schedule, scope, budget, and resource availability.

STAGE 2	Cur	rent	& Fut	ure S	tate	Analy	/sis										
	Tyle	r							Jack	son C	ounty	<i>'</i>					
RACI MATRIX KEY: R = Responsible A = Accountable C = Consulted I = Informed	Executive Manager	Implementation Manager	Project Manager	Implementation Consultant	Data Experts	Modification Services	Technical Services	Client Services	Executive Sponsor	Steering Committee	Project Manager	Functional Leads	Change Management Leads	Subject Matter Experts (Power	Department Heads	End Users	Technical Leads
Current State process review			А	R	I	I	I				С	С	С	С			С
Discuss future-state options			А	R	С	С	С				С	С	С	С			С
Make future-state decisions (non-COTS)			С	С	С	С	С				А	R	T	С			С
Document anticipated configuration options required to support future state			А	R	С	С	С				I	I	I	I			I

Inputs	Jackson County current state documentation
	Solution Orientation completion

Outputs / Deliverables		Acceptance Criteria [only] for Deliverables
	Documentation that describes future-state decisions and configuration options to support future-state decisions.	Delivery of document

#### Work package assumptions:





- Jackson County attendees possess sufficient knowledge and authority to make future state decisions.
- The Jackson County is responsible for any documentation of current state business processes.
- The Jackson County can effectively communicate current state processes.

### 6.2.3 Conversion Assessment

Data Conversions are a major effort in any software implementation. Tyler's conversion tools facilitate the predictable, repeatable conversion process that is necessary to support a successful transition to the Tyler system. The first step in this process is to perform an assessment of the existing ("legacy") system(s), to better understand the source data, risks, and options available. Once the data has been analyzed, the plan for data conversion is completed and communicated to the appropriate stakeholders.

#### **Objectives:**

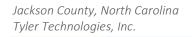
- Communicate a common understanding of the project goals with respect to data.
- Ensure complete and accurate source data is available for review/transfer.
- Map the data from the source to the Tyler system.
- Document the data conversion/loading approach.

STAGE 2	Dat	a Cor	iversi	on As	sessr	nent											
	Tyle	r							Jack	son C	ounty						
RACI MATRIX KEY: R = Responsible A = Accountable C = Consulted I = Informed	Executive Manager	Implementation Manager	Project Manager	Implementation Consultant	Data Experts	Modification Services	Technical Services	Client Services	Executive Sponsor	Steering Committee	Project Manager	Functional Leads	Change Management Leads	Subject Matter Experts (Power	Department Heads	End Users	Technical Leads
Extract Data from Source Systems			I		С						А						R
Review and Scrub Source Data			I	I	I						А	R		С			I
Build/Update Data Conversion Plan			R	С	С						С	I	I	I			I

Inputs	Jackson County Source data
	Jackson County Source data Documentation (if available)

Outputs / Deliverables		Acceptance Criteria [only] for Deliverables
Deliverables	Data Conversion Plan built/updated	Jackson County Acceptance of Data
		Conversion Plan, if Applicable

#### Work package assumptions:





- Tyler will be provided with data from the Legacy system(s) in a mutually agreed upon format.
- Tyler will work with the Jackson County representatives to identify business rules before writing the conversion.
- Jackson County subject matter experts and resources most familiar with the current data will be involved in the data conversion planning effort.

## 6.2.4 Intentionally left blank.

### 6.2.5 Intentionally left blank.

## 6.2.6 Control Point 2: Assess & Define Stage Acceptance

Acceptance criteria for this Stage includes completion of all criteria listed below.

<u>Note</u>: Advancement to the Prepare Solution Stage is dependent upon Tyler's receipt of the Stage Acceptance.

#### Assess & Define Stage Deliverables:

- Documentation of future state decisions and configuration options to support future state decisions.
- Modification specification document.
- Assess & Define Stage Acceptance Criteria:
- All stage deliverables accepted based on criteria previously defined.
- Solution Orientation is delivered.
- Conversion data extracts are received by Tyler.
- Data conversion plan built.

## 6.3 **Prepare Solution**

During the Prepare Solution stage, information gathered during the Initiate & Plan and Assess & Define stages will be used to install and configure the Tyler software solution. Software configuration will be validated by the Jackson County against future state decisions defined in previous stages and processes refined as needed to ensure business requirements are met.

## 6.3.1 Initial System Deployment

The timely availability of the Tyler Solution is important to a successful Project implementation. The success and timeliness of subsequent work packages are contingent upon the initial system deployment of Tyler Licensed Software on an approved network and infrastructure. Delays in executing this work package can affect the project schedule.

- All licensed software is installed and operational.
- The Jackson County can access the software.

STAGE 3	Initial System Deployment (Hosted/SaaS)	*
	Tyler	Jackson County



RACI MATRIX KEY: R = Responsible A = Accountable C = Consulted I = Informed	Executive Manager	Implementation Manager	Project Manager	Implementation Consultant	Data Experts	Modification Services	Technical Services	Client Services	Executive Sponsor	Steering Committee	Project Manager	Functional Leads	Change Management Leads	Subject Matter Experts (Power	Department Heads	End Users	Technical Leads
Prepare hosted environment			А				R				T						С
Install Licensed Software with Initial Database on Server(s) for Included Environments			A				R				Ι						С
Install Licensed Software on Jackson County Devices (if applicable)			I				С				A						R
Tyler System Administration Training (if applicable)			А				R				I						С

Outputs / Deliverables		Acceptance Criteria [only] for Deliverables
	Licensed Software is Installed on the Server(s)	Software is accessible
	Licensed Software is Installed on Jackson	Software is accessible
	County Devices (if applicable)	
	Installation Checklist/System Document	System meets prescribed checklist
	Infrastructure Design Document (C&J – If	
	Applicable)	

- The most current available version of the Tyler Licensed Software will be installed.
- The Jackson County will provide network access for Tyler modules, printers, and Internet access to all applicable Jackson County and Tyler Project staff.

## 6.3.2 Configuration

The purpose of Configuration is to prepare the software product for validation.

Tyler staff collaborates with the Jackson County to complete software configuration based on the outputs of the future state analysis performed during the Assess and Define Stage. The Jackson County collaborates with Tyler staff iteratively to validate software configuration.



#### **Objectives:**

- Software is ready for validation.
- Educate the Jackson County Power User how to configure and maintain software.
- Prepare standard interfaces for process validation (if applicable).

STAGE 3	Con	figur	ation														
	Tyle	r							Jack	son C	ounty	1					
RACI MATRIX KEY: R = Responsible A = Accountable C = Consulted I = Informed	Executive Manager	Implementation Manager	Project Manager	Implementation Consultant	Data Experts	Modification Services	Technical Services	Client Services	Executive Sponsor	Steering Committee	Project Manager	Functional Leads	Change Management Leads	Subject Matter Experts (Power	Department Heads	End Users	Technical Leads
Conduct configuration			А	R							1	С		С			
training																	
Complete Tyler configuration tasks (where applicable)			А	R							I	I		I			
Complete Jackson County configuration tasks (where applicable)			I	С							А	R		с			
Standard interfaces configuration and training (if applicable)			А	R			С				I	С		с			С
Updates to Solution Validation testing plan			С	С							А	R		С			С

Inputs	Documentation that describes future state decisions and configuration options to support future
	state decisions.

Outputs / Deliverables		Acceptance Criteria [only] for Deliverables
	Configured System	

#### Work package assumptions:

• Tyler provides guidance for configuration options available within the Tyler software. The Jackson County is responsible for making decisions when multiple options are available.

### 6.3.3 Process Refinement

Tyler will educate the Jackson County users on how to execute processes in the system to prepare them for the validation of the software. The Jackson County collaborates with Tyler staff iteratively to validate software configuration options to support future state.



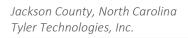


- Ensure that the Jackson County understands future state processes and how to execute the processes in the software.
- Refine each process to meet the business requirements.
- Validate standard interfaces, where applicable.
- Validate forms and reports, where applicable.

STAGE 3	Proc	cess R	Refine	ment													
	Tylei	r							Jack	son Co	ounty						
RACI MATRIX KEY: R = Responsible A = Accountable C = Consulted I = Informed	Executive Manager	Implementation Manager	Project Manager	Implementation Consultant	Data Experts	Modification Services	Technical Services	Client Services	Executive Sponsor	Steering Committee	Project Manager	Functional Leads	Change Management Leads	Subject Matter Experts (Power	Department Heads	End Users	Technical Leads
Conduct process training			А	R							I	С	I	С			
Confirm process decisions			Т	С						А	R	С	T	С			
Test configuration			1	С							А	R		С			
Refine configuration (Jackson County Responsible)			I	С							А	R		С			
Refine configuration (Tyler Responsible)			А	R							I	1		I			
Validate interface process and results			I	С			С				А	R		С			С
Update Jackson County-specific process documentation (if applicable)			I	С							A	R		С			
Updates to Solution Validation testing plan			С	С							А	R		С			С

Inputs	Initial Configuration
	Documentation that describes future state decisions and configuration options to support
	future state decisions.
	Solution validation test plan

Outputs / Deliverables		Acceptance Criteria [only] for Deliverables
	Updated solution validation test plan	





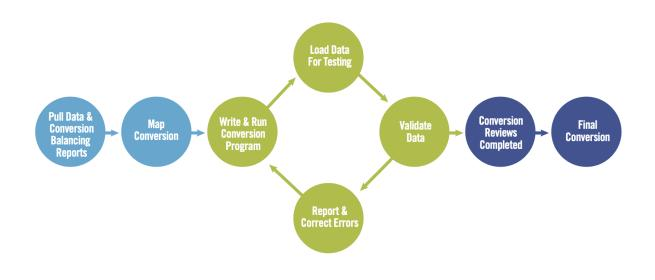
Completed Jackson Count	ty-specific process
documentation (complete	ed by Jackson
County)	

None

### 6.3.4 Conversion Delivery

The purpose of this task is to transition the Jackson County's data from their source ("legacy") system(s) to the Tyler system(s). The data will need to be mapped from the legacy system into the new Tyler system format. A well-executed data conversion is key to a successful cutover to the new system(s).

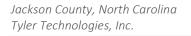
With guidance from Tyler, the Jackson County will review specific data elements within the system and identify / report discrepancies. Iteratively, Tyler will collaborate with the Jackson County to address conversion discrepancies. This process will allow for clean, reconciled data to transfer from the source system(s) to the Tyler system(s). Reference Conversion Appendix for additional detail.



#### **Objectives:**

Data is ready for production (Conversion).

STAGE 3	Data Delivery & Conversion	
	Tyler	Jackson County





RACI MATRIX KEY: R = Responsible A = Accountable C = Consulted I = Informed	Executive Manager	Implementation Manager	Project Manager	Implementation Consultant	Data Experts	Modification Services	Technical Services	Client Services	Executive Sponsor	Steering Committee	Project Manager	Functional Leads	Change Management Leads	Subject Matter Experts (Power	Department Heads	End Users	Technical Leads
Provide data																	
crosswalks/code			А	С	R						Ι	I		I			
mapping tool																	
Populate data crosswalks/code				С	С						А	R		С			
mapping tool			1	C	C						A	N		C			
Iterations:																	
Conversion			А	С	R						1						1
Development																	
Iterations:																	
Deliver			А		R		1				1						1
converted data																	
Iterations:																	
Proof/Review																	
data and			С	С	С						А	R		С			С
reconcile to																	
source system																	

Inputs	
	Data Conversion Plan
	Configuration

Outputs / Deliverables		Acceptance Criteria [only] for Deliverables
	Code Mapping Complete / Validated	
	Conversion Iterations / Reviews Complete	Conversion complete, verified, and ready for
		final pass

- The Jackson County will provide a single file layout per source system as identified in the investment summary.
- The Jackson County subject matter experts and resources most familiar with the current data will be involved in the data conversion effort.
- The Jackson County project team will be responsible for completing the code mapping activity, with assistance from Tyler.

## 6.3.5 Intentionally left blank.

## 6.3.6 Intentionally left blank.

## 6.3.7 Control Point 3: Prepare Solution Stage Acceptance

Acceptance criteria for this Stage includes all criteria listed below in each Work Package.

Note: Advancement to the Production Readiness Stage is dependent upon Tyler's receipt of the Stage Acceptance.

#### Prepare Solution Stage Deliverables:

- Licensed software is installed.
- Installation checklist/system document.
- Conversion iterations and reviews complete.

#### Prepare Solution Stage Acceptance Criteria:

- All stage deliverables accepted based on criteria previously defined.
- Software is configured.
- Solution validation test plan has been reviewed and updated if needed.

## 6.4 **Production Readiness**

Activities in the Production Readiness stage will prepare the Jackson County team for go-live through solution validation, the development of a detailed go-live plan and end user training. A readiness assessment will be conducted with the Jackson County to review the status of the project and the organizations readiness for go-live.

### 6.4.1 Solution Validation

Solution Validation is the end-to-end software testing activity to ensure that the Jackson County verifies all aspects of the Project (hardware, configuration, business processes, etc.) are functioning properly, and validates that all features and functions per the contract have been deployed for system use.

- Validate that the solution performs as indicated in the solution validation plan.
- Ensure the Jackson County organization is ready to move forward with go-live and training (if applicable).

STAGE 4	Solution Validation				
	Tyler	Jackson County			



RACI MATRIX KEY: R = Responsible A = Accountable C = Consulted I = Informed	Executive Manager	Implementation Manager	Project Manager	Implementation Consultant	Data Experts	Modification Services	Technical Services	Client Services	Executive Sponsor	Steering Committee	Project Manager	Functional Leads	Change Management Leads	Subject Matter Experts (Power	Department Heads	End Users	Technical Leads
Update Solution Validation plan			А	R	С						С	С		С			
Update test scripts (as applicable)			С	С	С						А	R		С			
Perform testing			С	С	С						А	R		С			
Document issues from testing			С	С	С						А	R		С			
Perform required follow- up on issues			А	R	С						С	С		С			

Inputs	Solution Validation plan
	Completed work product from prior stages (configuration, business process, etc.)

Outputs / Deliverables		Acceptance Criteria [only] for Deliverables
	Solution Validation Report	Jackson County updates report with testing results

- Designated testing environment has been established.
- Testing includes current phase activities or deliverables only.

### 6.4.2 Go-Live Readiness

Tyler and the Jackson County will ensure that all requirements defined in Project planning have been completed and the Go-Live event can occur, as planned. A go-live readiness assessment will be completed identifying risks or actions items to be addressed to ensure the Jackson County has considered its ability to successfully Go-Live. Issues and concerns will be discussed, and mitigation options documented. Tyler and the Jackson County will jointly agree to move forward with transition to production. Expectations for final preparation and critical dates for the weeks leading into and during the Go-Live week will be planned in detail and communicated to Project teams.

- Action plan for go-live established.
- Assess go-live readiness.
- Stakeholders informed of go-live activities.

	STAGE 4	Go-Live Readiness	
acksor	County, North Carolina		



	Tyle	r							Jack	son C	ounty	/					
RACI MATRIX KEY: R = Responsible A = Accountable C = Consulted I = Informed	Executive Manager	Implementation Manager	Project Manager	Implementation Consultant	Data Experts	Modification Services	Technical Services	Client Services	Executive Sponsor	Steering Committee	Project Manager	Functional Leads	Change Management Leads	Subject Matter Experts (Power	Department Heads	End Users	Technical Leads
Perform Readiness Assessment	I	А	R	С	С	I	С	I	I	I	I		I				I
Conduct Go-Live planning session		А	R	С							С	С	С	С	С		С
Order peripheral hardware (if applicable)			T							А	R						С
Confirm procedures for Go-Live issue reporting & resolution		А	R	I	I	I	I				С	С	I	I	I	I	I
Develop Go-Live checklist		А	R	С	С						С	С	1	С			С
Final system infrastructure review (where applicable)			А				R				С						С

Inputs	Future state decisions
	Go-live checklist

Outputs / Deliverables		Acceptance Criteria [only] for Deliverables
	Updated go-live checklist	Updated Action plan and Checklist for go-live delivered to the Jackson County

#### Work package assumptions:

None

### 6.4.3 End User Training

End User Training is a critical part of any successful software implementation. Using a training plan previously reviewed and approved, the Project team will organize and initiate the training activities.

Train the Trainer: Tyler provides one occurrence of each scheduled training or implementation topic. Jackson County users who attended the Tyler sessions may train additional users. Additional Tyler led sessions may be contracted at the applicable rates for training.

Tyler will provide standard application documentation for the general use of the software. It is not Tyler's responsibility to develop Jackson County specific business process documentation. Jackson County-led training labs using Jackson County specific business process documentation if created by the Jackson County can be added to the regular training curriculum, enhancing the training experiences of the end users.

- End users are trained on how to use the software prior to go-live.
- The Jackson County is prepared for on-going training and support of the application.

STAGE 4	End	Usei	<sup>-</sup> Trai	ning													
	Tyle	r							Jackson County								
RACI MATRIX KEY: R = Responsible A = Accountable C = Consulted I = Informed	Executive Manager	Implementation Manager	Project Manager	Implementation Consultant	Data Experts	Modification Services	Technical Services	Client Services	Executive Sponsor	Steering Committee	Project Manager	Functional Leads	Change Management Leads	Subject Matter Experts (Power	Department Heads	End Users	Technical Leads
Update training plan		А	R	С							С		Ι		С		
End User training (Tyler- led)		А	R	С							С	С	I	С	С	С	
Train-the-trainer		А	R	С							С	С	1	С			
End User training (Jackson County-led)			С	С							А	R	I	С	С	С	

Inputs	Training Plan
	List of End Users and their Roles / Job Duties
	Configured Tyler System

Outputs / Deliverables		Acceptance Criteria [only] for Deliverables
	End User Training	Jackson County signoff that training was delivered

#### Work package assumptions:

- The Jackson County project team will work with Tyler to jointly develop a training curriculum that identifies the size, makeup, and subject-area of each of the training classes.
- Tyler will work with the Jackson County as much as possible to provide end-user training in a manner that minimizes the impact to the daily operations of Jackson County departments.
- The Jackson County will be responsible for training new users after go-live (exception—previously planned or regular training offerings by Tyler).

### 6.4.4 Control Point 4: Production Readiness Stage Acceptance

Acceptance criteria for this stage includes all criteria listed below. Advancement to the Production stage is dependent upon Tyler's receipt of the stage acceptance.

### Production Readiness stage deliverables:

- Solution Validation Report.
- Update go-live action plan and/or checklist.
- End user training.

Jackson County, North Carolina Tyler Technologies, Inc.



### Production Readiness stage acceptance criteria:

- All stage deliverables accepted based on criteria previously defined.
- Go-Live planning session conducted.

# 6.5 **Production**

Following end user training the production system will be fully enabled and made ready for daily operational use as of the scheduled date. Tyler and the Jackson County will follow the comprehensive action plan laid out during Go-Live Readiness to support go-live activities and minimize risk to the Project during go-live. Following go-live, Tyler will work with the Jackson County to verify that implementation work is concluded, post go-live activities are scheduled, and the transition to Client Services is complete for long-term operations and maintenance of the Tyler software.

### 6.5.1 Go-Live

Following the action plan for Go-Live, defined in the Production Readiness stage, the Jackson County and Tyler will complete work assigned to prepare for Go-Live.

The Jackson County provides final data extract and Reports from the Legacy System for data conversion and Tyler executes final conversion iteration, if applicable. If defined in the action plan, the Jackson County manually enters any data added to the Legacy System after final data extract into the Tyler system.

Tyler staff collaborates with the Jackson County during Go-Live activities. The Jackson County transitions to Tyler software for day-to day business processing.

Some training topics are better addressed following Go-Live when additional data is available in the system or based on timing of applicable business processes and will be scheduled following Go-Live per the Project Schedule.

- Execute day to day processing in Tyler software.
- Jackson County data available in Production environment.

STAGE 5	Go-	Live																
	Tyle	Tyler									Jackson County							
RACI MATRIX KEY: R = Responsible A = Accountable C = Consulted I = Informed	Executive Manager	Implementation Manager	Project Manager	Implementation Consultant	Data Experts	Modification Services	Technical Services	Client Services	Executive Sponsor	Steering Committee	Project Manager	Functional Leads	Change Management Leads	Subject Matter Experts (Power	Department Heads	End Users	Technical Leads	
Provide final source data extract, if applicable			С		С						А						R	



Final source data pushed													
into production		А	C	R					С		С		С
environment, if		A	C					1	C		C		C
applicable													
Proof final converted		C	C	C				۸	R		(		
data, if applicable		C	C	C				A	ĸ		C		
Complete Go-Live													
activities as defined in		С	С	С			А	R	С	1	С		
the Go-Live action plan													
Provide Go-Live		Δ	D	C	C			C	C		C	1	C
assistance		A	R	C	C	I		C	C	I	C	I	C

Inputs	Comprehensive Action Plan for Go-Live
	Final source data (if applicable)

Outputs / Deliverables		Acceptance Criteria [only] for Deliverables
	Data is available in production environment	Jackson County confirms data is available in production environment

### Work package assumptions:

- The Jackson County will complete activities documented in the action plan for Go-Live as scheduled.
- External stakeholders will be available to assist in supporting the interfaces associated with the Go-Live live process.
- The Jackson County business processes required for Go-Live are fully documented and tested.
- The Jackson County Project team and subject matter experts are the primary point of contact for the end users when reporting issues during Go-Live.
- The Jackson County Project Team and Power User's provide business process context to the end users during Go-Live.
- The Tyler Go-Live support team is available to consult with the Jackson County teams as necessary.
- The Tyler Go-Live support team provides standard functionality responses, which may not be tailored to the local business processes.

### 6.5.2 Transition to Client Services

This work package signals the conclusion of implementation activities for the Phase or Project with the exception of agreed-upon post Go-Live activities. The Tyler project manager(s) schedules a formal transition of the Jackson County onto the Tyler Client Services team, who provides the Jackson County with assistance following Go-Live, officially transitioning the Jackson County to operations and maintenance.

- Ensure no critical issues remain for the project teams to resolve.
- Confirm proper knowledge transfer to the Jackson County teams for key processes and subject areas.

STAGE 5	Transition to Client Services	
	Tyler	Jackson County

RACI MATRIX KEY: R = Responsible A = Accountable C = Consulted I = Informed	Executive Manager	Implementation Manager	Project Manager	Implementation Consultant	Data Experts	Modification Services	Technical Services	Client Services	Executive Sponsor	Steering Committee	Project Manager	Functional Leads	Change Management Leads	Subject Matter Experts (Power	Department Heads	End Users	Technical Leads
Transfer Jackson County to Client Services and review issue reporting and resolution processes	I	I	А	I	I			R	I	I	С	С		С			
Review long term maintenance and continuous improvement			A					R			С	С		С			

Inputs Open item/issues List

Outputs / Deliverables		Acceptance Criteria [only] for Deliverables
	Client Services Support Document	

### Work package assumptions:

• No material project issues remain without assignment and plan.

### 6.5.3 Post Go-Live Activities

Some implementation activities are provided post-production due to the timing of business processes, the requirement of actual production data to complete the activities, or the requirement of the system being used in a live production state.

- Schedule activities that are planned for after Go-Live.
- Ensure issues have been resolved or are planned for resolution before phase or project close.

STAGE 5	Post Go-Live Activities	
	Tyler	Jackson County





RACI MATRIX KEY: R = Responsible A = Accountable C = Consulted I = Informed	Executive Manager	Implementation Manager	Project Manager	Implementation Consultant	Data Experts	Modification Services	Technical Services	Client Services	Executive Sponsor	Steering Committee	Project Manager	Functional Leads	Change Management Leads	Subject Matter Experts (Power	Department Heads	End Users	Technical Leads
Schedule contracted activities that are planned for delivery after go-live		A	R	С	С	С	С	I			С	С	I	С			С
Determine resolution plan in preparation for phase or project close out		A	R	С	С	С					С	С	I	С			

Inputs List of post Go-Live activities

Outputs / Deliverables		Acceptance Criteria [only] for Deliverables
	Updated issues log	

### Work package assumptions:

• System is being used in a live production state.

### 6.5.4 Control Point 5: Production Stage Acceptance

Acceptance criteria for this Stage includes completion of all criteria listed below:

- Advancement to the Close stage is not dependent upon Tyler's receipt of this Stage Acceptance.
- Converted data is available in production environment.

Production Stage Acceptance Criteria:

- All stage deliverables accepted based on criteria previously defined.
- Go-Live activities defined in the Go-Live action plan completed.
- Client services support document is provided.

### 6.6 **Close**

The Close stage signifies full implementation of all products purchased and encompassed in the Phase or Project. The Jackson County transitions to the next cycle of their relationship with Tyler (next Phase of implementation or long-term relationship with Tyler Client Services).



## 6.6.1 Phase Closeout

This work package represents Phase completion and signals the conclusion of implementation activities for the Phase. The Tyler Client Services team will assume ongoing support of the Jackson County for systems implemented in the Phase.

### Objectives:

• Agreement from Tyler and the Jackson County teams that activities within this phase are complete.

STAGE 6	Pha	Phase Close Out															
	Tyle	r							Jack	son C	ounty	1					
RACI MATRIX KEY: R = Responsible A = Accountable C = Consulted I = Informed	Executive Manager	Implementation Manager	Project Manager	Implementation Consultant	Data Experts	Modification Services	Technical Services	Client Services	Executive Sponsor	Steering Committee	Project Manager	Functional Leads	Change Management Leads	Subject Matter Experts (Power	Department Heads	End Users	Technical Leads
Reconcile project budget and status of contract Deliverables	I	А	R						I	I	С						
Hold post phase review meeting		А	R	С	С	С	С				С	С	С	С			С
Release phase- dependent Tyler project resources	А	R	I								I						

Participants	Tyler	Jackson County
	Project Leadership	Project Manager
	Project Manager	Project Sponsor(s)
	Implementation Consultants	Functional Leads, Power Users,
		Technical Leads
	Technical Consultants (Conversion, Deployment,	
	Development)	
	Client Services	

Inputs	Contract
	Statement of Work
	Project artifacts

Outputs / Deliverables		Acceptance Criteria [only] for Deliverables
	Final action plan (for outstanding items)	
	Reconciliation Report	
	Post Phase Review	



### Work package assumptions:

• Tyler deliverables for the phase have been completed.

### 6.6.2 **Project Closeout**

Completion of this work package signifies final acceptance and formal closing of the Project.

At this time the Jackson County may choose to begin working with Client Services to look at continuous improvement Projects, building on the completed solution.

### Objectives:

- Confirm no critical issues remain for the project teams to resolve.
- Determine proper knowledge transfer to the Jackson County teams for key processes and subject areas has occurred.
- Verify all deliverables included in the Agreement are delivered.

STAGE 6	Pro	Project Close Out															
	Tyle	r							Jack	son C	ounty	1					
RACI MATRIX KEY: R = Responsible A = Accountable C = Consulted I = Informed	Executive Manager	Implementation Manager	Project Manager	Implementation Consultant	Data Experts	Modification Services	Technical Services	Client Services	Executive Sponsor	Steering Committee	Project Manager	Functional Leads	Change Management Leads	Subject Matter Experts (Power	Department Heads	End Users	Technical Leads
Conduct post project review		А	R	С	С	С	С				С	С	С	С			С
Deliver post project report to Jackson County and Tyler leadership	I	А	R						I	I	С						
Release Tyler project resources	А	R	I								I						

Inputs	Contract
	Statement of Work

Outputs / Deliverables		Acceptance Criteria [only] for Deliverables
	Post Project Report	Jackson County acceptance; Completed report
		indicating all project Deliverables and
		milestones have been completed

#### Work package assumptions:

• All project implementation activities have been completed and approved.



Jackson County, North Carolina Tyler Technologies, Inc.

Page | 39

- No critical project issues remain that have not been documented and assigned.
- Final project budget has been reconciled and invoiced.
- All Tyler deliverables have been completed.

### 6.6.3 Control Point 6: Close Stage Acceptance

Acceptance criteria for this Stage includes completion of all criteria listed below.

### Close Stage Deliverables:

Post Project Report.

### Close Stage Acceptance Criteria:

• Completed report indicating all Project deliverables and milestones have been completed.

# 7. General Assumptions

Tyler and the Jackson County will use this SOW as a guide for managing the implementation of the Tyler Project as provided and described in the Agreement. There are a few assumptions which, when acknowledged and adhered to, will support a successful implementation. Assumptions related to specific work packages are documented throughout the SOW. Included here are general assumptions which should be considered throughout the overall implementation process.

# 7.1 **Project**

- Project activities will begin after the Agreement has been fully executed.
- The Jackson County Project Team will complete their necessary assignments in a mutually agreed upon timeframe to meet the scheduled go-live date, as outlined in the Project Schedule.
- Sessions will be scheduled and conducted at a mutually agreeable time.
- Additional services, software modules and modifications not described in the SOW or Agreement will be considered a change to this Project and will require a Change Request Form as previously referenced in the definition of the Change Control Process.
- Tyler will provide a written agenda and notice of any prerequisites to the Jackson County project manager(s) ten (10) business days or as otherwise mutually agreed upon time frame prior to any scheduled on-site or remote sessions, as applicable.
- Tyler will provide guidance for configuration and processing options available within the Tyler software. If multiple options are presented by Tyler, the Jackson County is responsible for making decisions based on the options available.
- Implementation of new software may require changes to existing processes, both business and technical, requiring the Jackson County to make process changes.
- The Jackson County is responsible for defining, documenting, and implementing their policies that result from any business process changes.

# 7.2 Organizational Change Management

Unless otherwise contracted by Tyler, Jackson County is responsible for managing Organizational Change. Impacted Jackson County resources will need consistent coaching and reassurance from their leadership team to embrace and accept the changes being imposed by the move to new software. An important part of



change is ensuring that impacted Jackson County resources understand the value of the change, and why they are being asked to change.

# 7.3 Resources and Scheduling

- Jackson County resources will participate in scheduled activities as assigned in the Project Schedule.
- The Jackson County team will complete prerequisites prior to applicable scheduled activities. Failure to do so may affect the schedule.
- Tyler and the Jackson County will provide resources to support the efforts to complete the Project as scheduled and within the constraints of the Project budget.
- Abbreviated timelines and overlapped Phases require sufficient resources to complete all required work as scheduled.
- Changes to the Project Schedule, availability of resources or changes in Scope will be requested through a Change Request. Impacts to the triple constraints (scope, budget, and schedule) will be assessed and documented as part of the change control process.
- The Jackson County will ensure assigned resources will follow the change control process and possess the required business knowledge to complete their assigned tasks successfully. Should there be a change in resources, the replacement resource should have a comparable level of availability, change control process buy-in, and knowledge.
- The Jackson County makes timely Project related decisions to achieve scheduled due dates on tasks and prepare for subsequent training sessions. Failure to do so may affect the schedule, as each analysis and implementation session is dependent on the decisions made in prior sessions.
- The Jackson County will respond to information requests in a comprehensive and timely manner, in accordance with the Project Schedule.
- The Jackson County will provide adequate meeting space or facilities, including appropriate system connectivity, to the project teams including Tyler team members.
- For on-site visits, Tyler will identify a travel schedule that balances the needs of the project and the employee.

# 7.4 Data

- Data will be converted as provided and Tyler will not create data that does not exist.
- The Jackson County is responsible for the quality of legacy data and for cleaning or scrubbing erroneous legacy data.
- Tyler will work closely with the Jackson County representatives to identify business rules before writing the conversion. The Jackson County must confirm that all known data mapping from source to target have been identified and documented before Tyler writes the conversion.
- All in-scope source data is in data extract(s).
- Each legacy system data file submitted for conversion includes all associated records in a single approved file layout.
- The Jackson County will provide the legacy system data extract in the same format for each iteration unless changes are mutually agreed upon in advance. If not, negative impacts to the schedule, budget and resource availability may occur and/or data in the new system may be incorrect.
- The Jackson County Project Team is responsible for reviewing the converted data and reporting issues during each iteration, with assistance from Tyler.
- The Jackson County is responsible for providing or entering test data (e.g., data for training, testing interfaces, etc.)



# 7.5 Facilities

- The Jackson County will provide dedicated space for Tyler staff to work with Jackson County resources for both on-site and remote sessions. If Phases overlap, Jackson County will provide multiple training facilities to allow for independent sessions scheduling without conflict.
- The Jackson County will provide staff with a location to practice what they have learned without distraction.



# 8. Glossary

Word or Term	Definition
Acceptance	Confirming that the output or deliverable is suitable and conforms to the agreed upon criteria.
Accountable	The one who ultimately ensures a task or deliverable is completed; the one who ensures the prerequisites of the task are met and who delegates the work to those responsible. [Also see RACI]
Application	A computer program designed to perform a group of coordinated functions, tasks, or activities for the benefit of the user.
Application Programming Interface (API)	A defined set of tools/methods to pass data to and received data from Tyler software products
Agreement	This executed legal contract that defines the products and services to be implemented or performed.
Business Process	The practices, policy, procedure, guidelines, or functionality that the client uses to complete a specific job function.
Business Requirements Document	A specification document used to describe Client requirements for contracted software modifications.
Change Request	A form used as part of the Change Control process whereby changes in the scope of work, timeline, resources, and/or budget are documented and agreed upon by participating parties.
Change Management	Guides how we prepare, equip and support individuals to successfully adopt change in order to drive organizational success & outcomes
Code Mapping [where applicable]	An activity that occurs during the data conversion process whereby users equate data (field level) values from the old system to the values available in the new system. These may be one to one or many to one. Example: Old System [Field = eye color] [values = BL, Blu, Blue] maps to New Tyler System [Field = Eye Color] [value = Blue].
Consulted	Those whose opinions are sought, typically subject matter experts, and with whom there is two-way communication. [Also see RACI]
Control Point	This activity occurs at the end of each stage and serves as a formal and intentional opportunity to review stage deliverables and required acceptance criteria for the stage have been met.
Data Mapping [where applicable]	The activity determining and documenting where data from the legacy system will be placed in the new system; this typically involves prior data analysis to understand how the data is currently used in the legacy system and how it will be used in the new system.
Deliverable	A verifiable document or service produced as part of the Project, as defined in the work packages.
Go-Live	The point in time when the Client is using the Tyler software to conduct daily operations in Production.
Informed	Those who are kept up-to-date on progress, often only on completion of the task or deliverable, and with whom there is just one-way communication. [Also see RACI]



Infrastructure	The composite hardware, network resources and services required for the existence, operation, and management of the Tyler software.
Interface	A connection to and potential exchange of data with an external system or application. Interfaces may be one way, with data leaving the Tyler system to another system or data entering Tyler from another system, or they may be bi-directional with data both leaving and entering Tyler and another system.
Integration	A standard exchange or sharing of common data within the Tyler system or between Tyler applications
Legacy System	The software from which a client is converting.
Modification	Custom enhancement of Tyler's existing software to provide features or functions to meet individual client requirements documented within the scope of the Agreement.
On-site	Indicates the work location is at one or more of the client's physical office or work environments.
Organizational Change	The process of changing an organization's strategies, processes, procedures, technologies, and culture, as well as the effect of such changes on the organization.
Output	A product, result or service generated by a process.
Peripheral devices	An auxiliary device that connects to and works with the computer in some way. Some examples: scanner, digital camera, printer.
Phase	A portion of the Project in which specific set of related applications are typically implemented. Phases each have an independent start, Go-Live and closure dates but use the same Implementation Plans as other Phases of the Project. Phases may overlap or be sequential and may have different Tyler resources assigned.
Project	The delivery of the software and services per the agreement and the Statement of Work. A Project may be broken down into multiple Phases.
RACI	A matrix describing the level of participation by various roles in completing tasks or Deliverables for a Project or process. Individuals or groups are assigned one and only one of the following roles for a given task: Responsible (R), Accountable (A), Consulted (C), or Informed (I).
Remote	Indicates the work location is at one or more of Tyler's physical offices or work environments.
Responsible	Those who ensure a task is completed, either by themselves or delegating to another resource. [Also see RACI]
Scope	Products and services that are included in the Agreement.



Solution	The implementation of the contracted software product(s) resulting in the connected system allowing users to meet Project goals and gain anticipated efficiencies.
Stage	The top-level components of the WBS. Each Stage is repeated for individual Phases of the Project.
Standard	Software functionality that is included in the base software (off- the-shelf) package; is not customized or modified.
Statement of Work (SOW)	Document which will provide supporting detail to the Agreement defining Project-specific activities, services, and Deliverables.
System	The collective group of software and hardware that is used by the organization to conduct business.
Test Scripts	The steps or sequence of steps that will be used to validate or confirm a piece of functionality, configuration, enhancement, or Use Case Scenario.
Training Plan	Document(s) that indicate how and when users of the system will be trained relevant to their role in the implementation or use of the system.
Validation (or to validate)	The process of testing and approving that a specific Deliverable, process, program, or product is working as expected.
Work Breakdown Structure (WBS)	A hierarchical representation of a Project or Phase broken down into smaller, more manageable components.
Work Package	A group of related tasks within a project.



# Part 4: Appendices

# 9. Conversion

# 9.1 Data Conversion Process for Enterprise Permitting & Licensing Enterprise Server

### 9.1.1 Overview

This document is an introduction to the SQL Server EG\_Template database and how to populate it. The Full Conversion is the same process, as the Templated. However, with the Full Conversion option, Tyler is responsible for the data import instead of the client.

### 9.1.2 Modularized Design

As with the Enterprise Permitting & Licensing software, the EG\_Template db is sectioned into modules. Each contains one master table at the top of the chain (ex. 'permit' for the Permit module). Within each module, various child tables branch below the master table for the associated module (ex. 'permit\_address', 'permit\_note', etc.).

Some tables cross multiple modules. The most notable of these involve inspections and payment transactions.

The EG\_Template database includes database diagrams, which indicate the tables and their relationships to each module.

# 9.1.3 Required Fields

In the Enterprise Permitting & Licensing software, some fields are "Required Fields," and the associated columns must be populated for records to be written to the Enterprise Permitting & Licensing db. On occasion, these required fields will not be available in the legacy source data, so a simple default value can be written to the EG\_Template db to fulfill any NOT NULL constraint.

Dropdown picklist columns restrict the user from entering certain values in the Enterprise Permitting & Licensing db. Conversely, drop-down fields do not have a restriction on values written to the EG\_Template db. Therefore, exact spelling or careful matching to the Enterprise Permitting & Licensing configured values is not a requirement for fields intended for Enterprise Permitting & Licensing drop-down fields. Tyler maps the values through a separate table to translate the values to the appropriate Enterprise Permitting & Licensing value during conversion and collaborates with the Jackson County to validate the resulting mappings during the development phase of the conversion.

# 9.1.4 Custom Fields (any fields not available in the master table for the module in question)

Most legacy systems have some attribute fields that are not specified in the corresponding master table within EG\_Template. Tyler refers to these as custom fields. Within each module exists a child table for such custom fields. Since these fields are specific to the legacy system(s), the Jackson County may add columns to



these tables in EG\_Template to accommodate any needed custom fields in the migration. For example, 'permit\_additional\_fields' is the table for extra fields relating to the 'permit' records.

### 9.1.5 Gap Handling (where legacy data doesn't fit anywhere within EG\_Template)

On occasion, legacy systems contain special features for which Enterprise Permitting & Licensing does not account in the EG\_Template db. As a result, the need may arise to develop a modified solution to address special cases.

### 9.1.6 Contacts

Contacts generally fall into two categories:

- 1. Those managed with each person/company having one contact record, kept up to date over time. With this model, there is generally no duplication of contact records (except when created by mistake).
- 2. Contacts where the user enters the contact attribute info on each permit, case, license, etc. With this model, there is no single master record representing the contact itself and there is likely considerable duplication of contacts.

Enterprise Permitting & Licensing stores contacts as in category 1 above. Tyler migrates contacts put into EG\_Template without a master 'contact' record link (category 2 above) into custom field memo boxes to avoid duplication of contacts within the Enterprise Permitting & Licensing contact repository. For example, when populating the permit contacts, for contacts in category 1, input the record into the 'permit\_contact' table. Input contacts for category 2 into the 'permit\_contact\_no\_key' table.

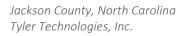
### 9.1.7 Multiple Legacy Data Sources

When presenting multiple data sources, ensure population of EG\_Template for all data sources. At the main table level, an optional column exists for the legacy data source. Tyler provides this column to easily count or research records originating from a particular legacy data source.

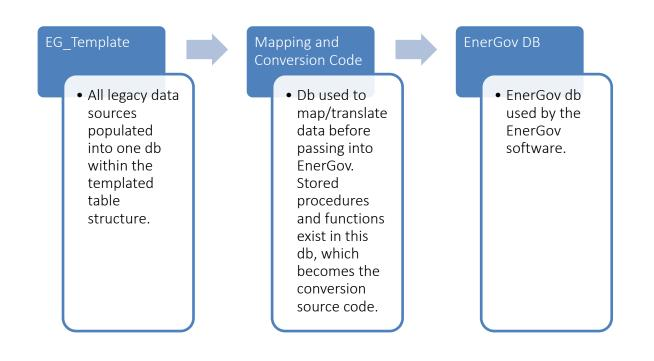
### 9.1.8 Overall Architecture of Conversion

There are 3 SQL Server databases involved in the conversion process.

- 1. EG\_Template (for legacy data)
- 3. Enterprise Permitting & Licensing (the production Enterprise Permitting & Licensing db)
- 4. A database containing all conversion processes and mapping tables; maintained by Tyler's data conversion team. This db translates the data from EG\_Tempate into the Enterprise Permitting & Licensing db.









# 9.1.9 Progression of Conversion Development Process

Step	Step Name	Responsible Party	Notes
1	Provide empty EG_Template database to client	Tyler	Database format will be SQL Server
2	Load legacy data into template database	Jackson County	If there are multiple legacy data sources, all should be loaded into the one template SQL database.
3	Mapping process	Tyler /Jackson County	Dependent on completed Enterprise Permitting & Licensing configuration Spreadsheets will be used to communicate mapping values. Mapping questions may arise and both parties may need to discuss these until answers are agreed upon.
4	Import-specific configuration changes to Enterprise Permitting & Licensing	Tyler	Certain fields or values may need to exist for imported records only. These usually require some minor Enterprise Permitting & Licensing
5	Customize conversion scripts	Tyler	Minor customization can be expected for many conversions, based on special requests from client. Any special requests would also be added into the conversion scripts at this time.
6	Conversion execution	Tyler	Resulting Enterprise Permitting & Licensing database will be provided to the Jackson County
7	Review and either sign-off or request changes	Jackson County	Jackson County team will review the data and the interaction with it in the Enterprise Permitting & Licensing software. If it meets the client's needs, sign-off will occur. If not, certain steps above may need to be repeated until the Jackson County signs off on the conversion



## 9.1.10 Progression of Final Conversion Cutover Process (Go-Live)

Step	Step Name	Responsible Party	Notes
1	Load legacy data into template database		This should just be an up-to-date extract of the legacy data into the template db.
2	Conversion execution	/ -	Resulting Enterprise Permitting & Licensing database will be provided to Jackson County team. This will be the production Enterprise Permitting &
3	Go-Live	, ,	Verification of Enterprise Permitting & Licensing db and site functionality - Data Conversion sign-off Move to production phase

### 9.1.11 Data Import Areas

### 9.1.11.1 Business Management

- Business entity (Only for Business Licensing)
- License master basic information
- License Contacts
- Contacts Unique (keyed) contacts converted to global contacts
- Non-keyed contacts converted to a Memo Custom Field or a standard note Parcel and Addresses
- Reviews and Approvals Converted to Activity
- Fees
- Bonds and Escrow
- Activities and Actions
- Conditions
- Notes
- Holds
- Initialized Workflows
- Attachments
- Contractors
- Business Types & NAICS codes
- Payment and Fee History

### 9.1.11.2 Community Development: Code Cases

- Code Case master basic information
- Code Case Contacts and Properties
- Contacts Unique (keyed) contacts converted to global contacts
- Non-keyed contacts converted to a Memo Custom Field or a standard note
- Parcels and Addresses
- Reviews and Approvals Converted to Activity Active Fees
- Activities and Actions
- Notes
- Holds
- Initialized Workflows
- Attachments

Jackson County, North Carolina Tyler Technologies, Inc.

Page | 50



- Violations
  - o Fees
  - o Payments
  - o Notes
- Meetings and Hearings
- Zones
- Requests
- Payment and Fee history

### 9.1.11.3 Community Development: Permits

- Permit master basic information
- Permit Contacts
- Contacts Unique (keyed) contacts converted to global contacts
- Non-keyed contacts converted to a Memo Custom Field or a standard note
- Parcels and Addresses
- Reviews and Approvals Converted to Activity
- Inspections and Inspection Cases
- Sub-Permit Associations Visible in workflow and attached records section
- Fees
- Meetings and Hearings
- Bonds and Escrow
- Activities and Actions
- Conditions
- Notes
- Zones
- Holds
- Renewals
- Initialized Workflows
- Attachments
- Contractors
- Projects
- Payment and Fee History

### 9.1.11.4 Community Development: Plans

- Plan master basic information
- Plan Contacts
- Contacts Unique (keyed) contacts converted to global contacts
- Non-keyed contacts converted to a Memo Custom Field or a standard note
- Parcels and Addresses
- Reviews and Approvals Converted to Activity
- Inspections and Inspection Cases
- Fees
- Meetings and Hearings
- Bonds and Escrow
- Activities and Actions
- Conditions



- Notes
- Zones
- Holds
- Initialized Workflows
- Attachments
- Projects
- Payment and Fee history



# 10. Additional Appendices

10.1 Intentionally left blank.



# 11. Project Timeline

# 11.1 Enterprise Permitting & Licensing 16 Month Timeline

	s tyler Implementatio	on So	cheo	lule	: Ent	erpi	rise l	Perm	nittii	ng &	Lice	ensir	ng					
ID	Task Name	M-1	M1	M2	M3	M4	M5	M6	M7	M8	M9	M10	M11	M12	M13	M14	M15	M16
	Enterprise Permitting & Licensing																	
	Stage 1: Initiate and Plan (All applications)		-															1
	Stage 2: Assess & Define Stage 3: Prepare Solution			•	1		1	-										
													-			_		
	Stage 4: Production Readiness	1														-		
	Stage 5: Production	1																
	Stage 6: Close	1																
	Project Complete																•	•

# example

This timeline is an example. Please use it as a general guide...ONLY. Its purpose is to demonstrate the order in which various products are typically implemented and the potential overlap of stages for each phase. The exact timing of each deliverable depends on many factors including, but not limited to, the client's ability to commit resources to the project, client blackout dates, and the alignment of client business practices with Tyler implementation methodology. Tyler makes no guarantees that implementation schedules will align with this example.





# 11.2 Environmental Health Implementation Timeline



ID	Task Name	M-1	M1	M2	M3	M4	M5	M6	M7	M8	M9	M10	M11	M12	M13	M14	M15	M16
	Environmental Health																	
	Stage 1: Initiate and Plan (All applications)	•		-								·						
	Stage 2: Assess & Define	]	•		•													
	Stage 3: Prepare Solution	]			-													
	Stage 4: Production Readiness						-											
	Stage 5: Production	]								-		•						
	Stage 6: Close																	
	Project Complete											•						



This timeline is an example. Please use it as a general guide...ONLY. Its purpose is to demonstrate the order in which various products are typically implemented and the potential overlap of stages for each phase. The exact timing of each deliverable depends on many factors including, but not limited to, the client's ability to commit resources to the project, client blackout dates, and the alignment of client business practices with Tyler implementation methodology. Tyler makes no guarantees that implementation schedules will align with this example.





# Exhibit F Jackson County, NC – Vendor Capability Checklist

[REMAINDER OF PAGE INTENTIONALLY BLANK]



### **Scope of Permitting Software**

Jackson County needs an integrated permitting software that will serve all of the permitting departments in the County so that we can share information amongst ourselves and better serve the citizens. Departments that must be included in the development/selection of the new software are:

• Permitting & Code Enforcement - Developing permitting procedures for Land Development Permits, Erosion Control Permits, Floodplain Permits, Mobile Home Park Permits, Fire Permits, and all types of Building Permits (including a plan review portal). Mobile access in the field will be a necessity for enforcement officers. The system must also have a way to separate permits by inspection district (Cashiers or Sylva), store digital copies of permit paperwork and plans, and must be able to export detailed reports. Fire safety inspections and ABC permits and inspections would need to be included in this portal, as well. Financial reporting will be important. Wish List: Offline editing of documents and inspections in the field. Email inspection results to multiple addresses.

<u>Tyler Response</u>: Tyler's proposed Enterprise Permitting & Licensing solution suite includes full featured, natively integrated modules for both permitting and code enforcement, plus our pre-configured best management template includes case types for all the permitting procedures described above. Additionally, Enterprise Permitting & Licensing's Workforce Mobile tablet-based applications provide inspectors and code enforcement officers field access to key business information through mobile devices and gives staff the ability to conduct and complete end-to-end inspection recording entirely within the mobile apps.

 Planning - Allow for project review in regulated areas where new permits are requested, and any possible improvements to property where it would need to be reviewed for ordinance compliance. Permitting should include all Zoning & Sign Permits for 7 districts and ways to review sites for compliance within the software so that other departments are aware of any restrictions that a property or project may have. Subdivision and new plat review/approvals, Wireless Communication Permits, campground permits, and multi-family development permits should be included. Financial reporting will be important. Wish List: Sharing data with Land Records would be very helpful. Merging data in our current permit database (My Database, file extensions are edb) will be important for future reporting; can be exported via Excel. Mail merge documents for zoning changes on regulated parcels would be helpful.

<u>Tyler Response</u>: Tyler's proposed Enterprise Permitting & Licensing solution suite includes full featured, natively integrated modules for planning and project management, plus our preconfigured best management template includes case types for all the planning and permit approval procedures described above. For parcel and address data use, all Enterprise Permitting & Licensing communication with ESRI ArcGIS takes place via map services; the integration consumes feature sets and layers that the County chooses to publish.

• Environmental Health - Developing permitting procedures for the issuance of all types of Well and Septic Permits. This should include an Operations and Maintenance Program to help with

daily scheduling of field inspectors and scheduling revisits for larger more complicated sites. It would be helpful to include a portal for water testing. Financial reporting will be important. Needs the capability to add complaints to the system and document findings including photos, etc. **Wish List:** Mobile access in the field will be helpful for drawing out septic systems and locating wells on property maps.

<u>Tyler Response</u>: The Enterprise Permitting & Licensing solution suite supports the ability to configure and manage all approval and issuance aspects of Well and Septic Permits. Moreover, the Inspection Manager back-office app provides a comprehensive interface for all elements of daily inspection routing, tracking, and assignment functions for County inspectors and supervisors.

• Tax Administration - We need to be able to access current tax data to populate our applications and permits as accurately as possible. Permits have to be created with the current property owner's name on them. Additionally, it is important for the Tax Office to have access to as much information as we can share on our permits; permitting offices being able to save digital copies of plans to permits will be a necessity. Tax will also need to be involved to be sure that we're collecting the correct data on our permits for future assessments. Historical PIN data would be helpful on permit records. Highland Mapping (now Avineon) must be involved with anything associated with the property map viewer. Wish List: We would like: Manufactured home permits to have the homeowner's name along with the property owner's name; To be notified by emergency agencies when there has been a fire; to be notified when there is a Demolition Permit issued. Would like for the system to tie in to their current tax software, BI-Tek.

<u>Tyler Response</u>: Tyler's Enterprise Permitting & Licensing solution provides native integration to the County's GIS system and consumes parcel, address, ownership etc. information in realtime which ensures that information tied to permits is accurate and up to date. Additionally, important data points related to specific permits such as square footage, valuation etc. can be shared and accessed by other county departments such as Tax Administration.

• Emergency Management - We need to include Emergency Management so that it is easier to share address assignments within each department. They have mentioned the desire to have a place to store and process their addressing documents, as well. Needs to be notified when there is a Demolition Permit issued. Wish List: The Fire Marshall would possibly be interested in using the system to do basic reporting and collect data for fire investigations. It would be helpful to have a way for the public to submit notes to enter into the 911 system that would help out first responders, ex. Oxygen in use, key locations, gate codes, etc. Would like a public space to submit a form to report missing road signs (to send to Public Works for replacement) and a request for smoke alarms.

<u>Tyler Response</u>: The Enterprise Permitting & Licensing solution suite supports the ability to configure and manage all approval and issuance aspects of Demolition and Fire Permits. The EPL system also provides a way to keep track of incident reports within the Code Compliance Module if desired.

• GIS - We need the most current information available on GIS to process our permits; every permit starts with the Parcel Identification Number (PIN). It would be helpful to integrate GIS into the system more to help with directions to sites, as well. It may be helpful to have access to ancestry PINs to research permits, if possible. Must be able to work with our SQL Server that we use for our geodatabases. **Wish List:** A system that will tie into our new mapping system, ArcGIS Pro.

<u>Tyler Response</u>: Enterprise Permitting & Licensing leverages GIS integration throughout virtually all modules and functions of the software. The following is a general summary of GIS features that are natively integrated with Enterprise Permitting & Licensing:

Live Link: Integrated (real-time) Address, Parcel and Owner querying within Enterprise Permitting & Licensing for validation requirements, buffering with label creation, map analysis, etc.

Geo Rules: Ability to initiate a spatial query and return data from GIS to perform automated action such as adding a value to a native or custom field, adding a fee to a record, or adjusting the workflow for a record (i.e., add an inspection to a permit workflow if the permit location is in a flood plain).

GIS History Writing: Ability to capture spatial information about records created in Enterprise Permitting & Licensing (permits, plans, inspections, etc.) and transmit this data to an Enterprise Permitting & Licensing polygon layer in the County's SDE database, so maps demonstrating concentration and trends can be designed in ArcGIS.

Spatial Collections: Ability for users to create their own spatial features on the map (i.e., draw a polygon) and associate an Enterprise Permitting & Licensing record to the selected geometry. For instance, if one user issues an encroachment permit to do work on a sidewalk in the right of way, other users could draw a circle around this piece of sidewalk and permit against that area, instead of just the parcel or address.

Routing: Ability to route inspections and cases utilizing an ESRI routing service or network analyst within the Workforce Mobile apps for inspectors in the field.

Parcel Split/Recombine Service: The Enterprise Permitting & Licensing Parcel Split and Recombine Service was developed to detect changes in the geometric variations of parcels or polygons over time. By using this service, Enterprise Permitting & Licensing can compare the current shape of a parcel polygon with the historical shape as stored in the Enterprise Permitting & Licensing Polygon History Feature Class. If changes are detected, Enterprise Permitting & Licensing will flag any records associated with the historical parcel polygon and provide the user with a visual representation of those cases as well as the old and new parcel shape; the user can then associate the preexisting cases with the new parcels or polygons.

• IT - We would need IT involved to explore possible software and hardware (including mobile options) that may be additionally required to utilize the systems that are being presented to us and they will need to work with all parties involved about any possible in-house networks that may require access, if necessary/allowed.

<u>Tyler Response</u>: Tyler's proposed Enterprise Permitting and Licensing Solution is a cloudbased SaaS application and does not require any locally installed components for which the County would need to procure additional infrastructure. For field staff (i.e. inspectors, the County could opt to use table pcs or iPads).

• Economic Development - Assist in outlining the public side of the project to make the permitting process easier for new business owners.

<u>Tyler Response</u>: Enterprise Permitting & Licensing's Civic Access portal enables the County to involve citizens in the community development process by providing online access to information and the ability to perform a wide range of tasks at their fingertips. For example, citizens and contractors can search for parcel records, apply for a permit, pay invoices, and more 24x7x365. Civic Access empowers customers by streamlining key community development processes such as permit applications GIS-centric navigation tools, fee payments, inspection requests, uploading versioned control document, and more.

**Public:** Our new system should allow for citizens/customers to access and submit data online. Some features that we may want to allow:

- Check the status of plan review for Planning, Erosion Control, Building Permits, Restaurants, etc.
- Submit permits and plans online
- Check the results/status of any site inspections
- Submit complaints
- Research permits and create permit data reports
- Public computers should be available for use in each office.
- Workflow should be more detailed to help customers understand processes.

<u>Tyler Response</u>: Enterprise Permitting & Licensing's Civic Access portal enables the County to involve citizens in the community development process by providing online access to information and the ability to perform a wide range of tasks at their fingertips. For example, citizens and contractors can search for parcel records, apply for a permit, pay invoices, and more 24x7x365. Civic Access empowers customers by streamlining key community

development processes such as permit applications GIS-centric navigation tools, fee payments, inspection requests, uploading versioned control document, and much more. With Civic Access, County staff benefit from: point-and-click administration interface with extensive configuration tools, global updates that can be quickly and easily changed, user access controls with granular options based on publicly available information options, eReviews submittals, requests and payments updated in real time, and prompts and required fields designed to steer applicants to appropriate application types and prevent incomplete submittals.

**Security:** We will need a site that will allow for different levels of restrictions on user profiles; departments should have access to their own permits for editing and issuance of permits while others should only be allowed to view documents related to the permit(s).

<u>Tyler Response</u>: Enterprise Permitting & Licensing's granular user role security options allow for individual users or groups of users to have multiple access security levels within a single assigned user role. Each individual user can be assigned a unique or shared user role designation which allows County system administrators to have full control over each user's appropriate system permissions.

**System Updates:** The system should be able to be updated as necessary when there are changes in local, state, or federal regulations. For permits to be valid there are certain items that must be included in the verbiage contained within the permit document(s); this is constantly changing. The system would also need to be updated to keep up with changing software requirements as equipment and internet browsers are updated over time.

<u>Tyler Response</u>: Enterprise Permitting & Licensing is highly configurable according to County specifications and regulations. County system administrators would have full access to setup screens that exist entirely within the software UI and allow updates to verbiage, workflow, custom data fields, etc. as necessary to comply with changes as they come about. As digital equipment requirements and browser usage evolves over time, Tyler's development and product management teams work year-round making constant efforts to improve and enhance our industry leading software solutions.

Citizen/Customer Notifications: We need to use the system to communicate with the public, such as:

- The system should allow for the issuance of Stop Work Orders or Notices of Violation on noncompliant sites.
- We need the ability to email contractors/permit holders when there are Code changes or office closures. Customers should be able to update their contact information.
- Permit/inspection documents should be able to be sent from the system to more than one recipient.

<u>Tyler Response</u>: Automated alerts and email notifications (with an automatic report document attachment option) to one or more recipients can be configured to trigger based on predetermined sets of conditional variables using Enterprise Permitting & Licensing's Intelligent Objects (reactive, instantaneous) and Intelligent Automation Agent (proactive, daily SQL query-based) engines. These toolsets are managed entirely within the UI by system administrators and do not require any back-end coding or custom-scripting to execute or maintain.

**Moving Away from Current Permitting Site:** We need to work with the company selected to be sure that we can find a way to migrate permit documents and file attachments from our current permitting system to our new one; these are currently stored on a cloud-based server. We have to be sure that those records are kept in their entirety as they are legal documents that must be protected and preserved. Full time support/training will be necessary starting out and continuing use of the new system.

<u>Tyler Response</u>: Tyler's proposal is inclusive of data migration from the county's current permitting and land management system as well as staff training (including Solutions Orientation Training, Configuration Training and End-User Training).

# Jackson County, NC Tyler SaaS Contract 070623

**Final Audit Report** 

2023-07-06

Created:	2023-07-06
Ву:	Stacey Gerard (stacey.gerard@tylertech.com)
Status:	Signed
Transaction ID:	CBJCHBCAABAAE7aadbC8Q6JDAflHk9n9490aavFXWJaJ

# "Jackson County, NC Tyler SaaS Contract 070623" History

- Document created by Stacey Gerard (stacey.gerard@tylertech.com) 2023-07-06 - 2:21:22 PM GMT
- Document emailed to Robert Kennedy-Jensen (rob.kennedy-jensen@tylertech.com) for signature 2023-07-06 2:22:56 PM GMT
- Email viewed by Robert Kennedy-Jensen (rob.kennedy-jensen@tylertech.com) 2023-07-06 - 2:24:13 PM GMT
- Document e-signed by Robert Kennedy-Jensen (rob.kennedy-jensen@tylertech.com) Signature Date: 2023-07-06 - 2:24:21 PM GMT - Time Source: server

Agreement completed. 2023-07-06 - 2:24:21 PM GMT

